

IMPORTANT LEGAL INFORMATION

The access to the information contained in this document can be restricted or prohibited for certain investors. These limitations result in particular from legislations and regulations applicable in jurisdictions where the investor has his domicile, his residence or by reason of his citizenship. This document shall accordingly not be distributed or made available to any person in any jurisdiction or country where this would be unlawful.

NO OFFER

No information provided in this document shall constitute or be construed as an advice, an offer, a solicitation or a recommendation to acquire or sell units of collective investment schemes (hereinafter the "investment funds" or the "funds"). Furthermore no investment decision should be based only on this information. The latest versions of the relevant legal documents such as the prospectus and the annual or semi-annual reports should in particular be taken into account when investing in investment funds. These documents may be obtained free of charge from the representatives of the funds in each country where the funds have their registered office and/or are registered. In addition, any investment decision must also be based on relevant, specific and professional advice and it is consequently recommended that each potential investor seeks legal and tax advice from a professional person before taking any investment decision.

PERFORMANCE

Performance mentioned in this document refers to past performance and is not an indication or guarantee of future results. Performance shown does not take into account commissions and fees which might be levied on the issue and redemption of units. The value of the investment products mentioned in this document may go down as well as up and investors may not recover the amounts invested. Risks are described in detail in the prospectuses of the investment funds.

CONTENT AND DISCLAIMER

The entities of the Mirabaud group have selected with care the sources of information contained in this document. There is however no guarantee that the information contained herein is accurate, reliable, up-to-date or complete.

LIMITATIONS OF LIABILITY

The entities of the Mirabaud group and their data suppliers may not be held liable for any losses or damages of any nature whatsoever, including direct, indirect or consequential damages, which may result from the information contained in this document. Local legal restrictions This document contains information on investment funds which are available for distribution only in jurisdictions where they have been registered.

In Luxembourg, only the funds Mirabaud - Convertible Bonds Europe, Mirabaud - Sustainable Convertibles Global, Mirabaud - Global High Yield Bonds, Mirabaud - Global Strategic Bond Fund, Mirabaud - Global Short Duration, Mirabaud - Global Emerging Market Bond Fund, Mirabaud - Emerging Market 2024 Fixed Maturity, Mirabaud - Emerging Market 2025 Fixed Maturity Euro, Mirabaud Luxembourg SIF - Global Diversified Credit Fund, Mirabaud - Equities Asia ex Japan, Mirabaud - Equities Global Emerging Markets, Mirabaud -Discovery Europe, Mirabaud - Sustainable Global High Dividend, Mirabaud – Sustainable Global Focus, Mirabaud - UK Equity High Alpha, Mirabaud - Equities Swiss Small and Mid, Mirabaud Multi Assets - Flexible, and Haussmann are authorized for distribution by the CSSF and the full and simplified prospectus, the articles of association as well as the annual and semi-annual reports of the funds may be obtained free of charge from the management company in Luxembourg, Mirabaud Asset Management (Europe) SA, Boulevard Royal 26b, L-2449 Luxembourg.

In Switzerland, only the funds Mirabaud - Convertible Bonds Europe, Mirabaud - Sustainable Convertibles Global, Mirabaud - Global High Yield Bonds, Mirabaud - Global Strategic Bond Fund, Mirabaud - Global Short Duration, Mirabaud - Global Emerging Market Bond Fund, Mirabaud - Emerging Market 2024 Fixed Maturity, Mirabaud - Emerging Market 2025 Fixed Maturity Euro, Mirabaud Luxembourg SIF - Global Diversified Credit Fund, Mirabaud - Equities Asia ex Japan, Mirabaud - Equities Global Emerging Markets, Mirabaud -Discovery Europe, Mirabaud - Sustainable Global High Dividend, Mirabaud – Sustainable Global Focus, Mirabaud - UK Equity High Alpha, Mirabaud - Equities Swiss Small and Mid, Mirabaud Swiss Alpha Plus, Mirabaud Multi Assets -Flexible, are authorized for distribution by the FINMA and the full prospectus, the Key Investor Information Document or the simplified prospectus, the articles of association as well as the annual and semi-annual Reports of the funds may be obtained free of charge from the representative in Switzerland: Mirabaud Asset Management (Suisse) SA, 29, boulevard Georges-Favon, 1204 Genève.

In France, only the funds, Mirabaud - Convertible Bonds Europe, Mirabaud - Sustainable Convertibles Global, Mirabaud - Global High Yield Bonds, Mirabaud - Global Strategic Bond Fund, Mirabaud - Global Short Duration, Mirabaud - Global Emerging Market Bond Fund, Mirabaud - Emerging Market 2024 Fixed Maturity, Mirabaud - Emerging Market 2025 Fixed Maturity Euro, Mirabaud - Equities Asia ex Japan, Mirabaud - Equities Global Emerging Markets, Mirabaud - Discovery Europe, Mirabaud - Sustainable Global High Dividend, Mirabaud - Sustainable Global Focus, Mirabaud - UK Equity High Alpha Mirabaud - Equities Swiss Small and Mid, and Haussmann are authorized for distribution by the AMF and the full prospectus, the Key Investor Information Document, the


articles of association as well as the annual and semi-annual reports of the funds may be obtained free of charge from the centralizing agent in France: CM-CIC Securities, 6 avenue de Provence, 75009 Paris.

In the United Kingdom, only the funds Mirabaud - Convertible Bonds Europe, Mirabaud - Sustainable Convertibles Global, Mirabaud - Global High Yield Bonds, Mirabaud - Global Strategic Bond Fund, Mirabaud - Global Short Duration, Mirabaud - Global Emerging Market Bond Fund, Mirabaud -Emerging Market 2024 Fixed Maturity, Mirabaud - Emerging Market 2025 Fixed Maturity Euro, Mirabaud - Equities Asia ex Japan, Mirabaud - Equities Global Emerging Markets, Mirabaud - Discovery Europe, Mirabaud - Sustainable Global High Dividend, Mirabaud – Sustainable Global Focus, Mirabaud - UK Equity High Alpha Mirabaud, Mirabaud - Equities Swiss Small and Mid, and Haussmann are authorized for distribution by the FCA and the full prospectus, the Key Investor Information Document, the articles of association as well as the annual and semi-annual reports of the fund may be obtained free of charge from the official representative agent in the United Kingdom: Mirabaud Asset Management Limited, 33, Grosvenor Place, London SW1X 7HY.

In Spain, only the funds Mirabaud - Convertible Bonds Europe, Mirabaud - Sustainable Convertibles Global, Mirabaud - Global High Yield Bonds, Mirabaud - Global Strategic Bond Fund, Mirabaud - Global Short Duration, Mirabaud - Global Emerging Market Bond Fund, Mirabaud - Emerging Market 2024 Fixed Maturity, Mirabaud - Emerging

Market 2025 Fixed Maturity Euro, Mirabaud - Equities Asia ex Japan, Mirabaud - Equities Global Emerging Markets, Mirabaud - Discovery Europe, Mirabaud - Sustainable Global High Dividend, Mirabaud - Sustainable Global Focus, Mirabaud - UK Equity High Alpha Mirabaud, Mirabaud - Equities Swiss Small and Mid, Mirabaud Multi Assets - Flexible, and Haussmann are authorized for distribution by the CNMV and the full prospectus, the Key Investor Information Document, the articles of association as well as the annual and semi-annual reports of the funds may be obtained free of charge from the official representative agent in Spain: Mirabaud Finanzas, Sociedad de Valores, SA Calle Fortuny 6, 2da Planta, 28010 Madrid.

In Italy, only the funds Mirabaud - Convertible Bonds Europe, Mirabaud - Sustainable Convertibles Global, Mirabaud -Global High Yield Bonds, Mirabaud - Global Strategic Bond Fund, Mirabaud - Global Short Duration, Mirabaud - Global Emerging Market Bond Fund, Mirabaud - Emerging Market 2024 Fixed Maturity, Mirabaud - Emerging Market 2025 Fixed Maturity Euro, Mirabaud - Equities Asia ex Japan, Mirabaud - Equities Global Emerging Markets, Mirabaud -Discovery Europe, Mirabaud - Sustainable Global High Dividend, Mirabaud – Sustainable Global Focus, Mirabaud - Equities Swiss Small and Mid, Haussmann are authorized for distribution by the CONSOB and the full prospectus, the Key Investor Information Document, the articles of association as well as the annual and semi-annual reports of the funds may be obtained free of charge from the paying agent in Italy: BNP Paribas Securities Services Italy, Via Ansperto 5, 20123 Milan.



THE FUNDS

TRADITIONAL

Single Manager	Regional Focus	
Mirabaud – Equities Swiss Small and Mid	Switzerland	6
Mirabaud Swiss Alpha Plus	Switzerland	8
Mirabaud – Equities Asia ex Japan	Asia ex Japan	10
Mirabaud – Equities Global Emerging Markets	Emerging Markets	12
Mirabaud – Discovery Europe	Europe	14
Mirabaud – Sustainable Global High Dividend	Global	16
Mirabaud – Sustainable Global Focus	Global	18
Mirabaud – UK Equity High Alpha	UK	20
Mirabaud – Global Strategic Bond Fund	Global	22
Mirabaud – Global High Yield Bonds	Global	24
Mirabaud – Global Short Duration	US	26
Mirabaud – Global Emerging Market Bond Fund	Emerging Markets	28
Mirabaud – Convertible Bonds Europe	Europe	30
Mirabaud – Sustainable Convertibles Global	Global	32
Mirahaud Multi Assets — Flevihle	Global	3/

ALTERNATIVE

Multi-Manager

i idussifidifi i Ciobai S	Haussmann 1)	Global	36
---------------------------	--------------	--------	----

Performance Summary

¹⁾ These funds are not authorised for distribution in Switzerland

Mirabaud - Equities Swiss Small and Mid I cap. CHF



Asset Management







Objective & Strategy

The objective of the fund is to outperform the SPI EXTRA® Index. The Fund is actively managed. The stock selection is performed by the management team and is based on structured bottom-up analysis of companies. Quality stocks, generating free cashflow at a reasonable valuation, are key investments. The Fund invests in value and growth stocks. From inception date to the end of 2004, the benchmark was SPI Small and Mid Caps® Index; as of January 2005, the benchmark is SPI EXTRA® Index.

Investment Manager

Daniele Scilingo, Head of Swiss Equities, joined Mirabaud Asset Management in 2020 from nanos investment ag, the firm he founded in 2017, where he advised family offices and HNWI on concentrated Swiss quality stock portfolios.

With three decades of investment experience, Scilingo spent 15 years at Pictet Asset Management in Zurich and London. As a director he successfully led the build-up and expansion of the Swiss Equities franchise in Zurich. In London, he expanded his experience into European and global equities as well as international business management. Prior to Pictet, Scilingo also spent a decade at Vontobel as a sell-side analyst for Swiss equities. Daniele Scilingo is a CFA Charterholder.

Monthly & Yearly Performances (%)

	Jan	Feb	Mar	Apr	May	Jun	Jul	Aug	Sep	Oct	Nov	Dec	Year
Fund 2021	1.38	2.59	5.60	0.73	Ţ			Ĭ	·				10.63
Benchmark	0.25	2.12	6.36	0.82									9.78
Fund 2020	-0.80	-8.16	-12.03	6.88	6.60	2.90	1.45	5.52	0.69	-6.02	13.11	2.27	10.10
Benchmark	0.01	-7.91	-11.53	6.17	6.47	1.30	0.59	5.59	0.18	-4.73	10.82	3.10	8.07
Fund 2019	10.71	2.47	-0.49	5.60	-4.08	4.38	-0.15	-2.53	2.45	1.77	4.83	1.59	29.00
Benchmark	9.16	2.46	0.97	6.16	-3.94	4.21	0.44	-1.62	2.20	1.05	4.51	1.90	30.42
Fund 2018	2.23	-4.33	-1.05	3.51	0.77	0.20	3.08	0.20	-0.62	-9.44	-5.44	-7.36	-17.64
Benchmark	2.21	-3.20	-1.77	3.73	0.05	0.32	1.83	0.72	-2.36	-7.16	-5.71	-6.68	-17.23
Fund 2017	1.88	4.09	2.93	6.43	2.11	-0.99	3.99	-0.78	3.62	3.94	-0.94	1.71	31.51
Benchmark	2.07	4.64	2.77	5.93	2.59	-0.98	2.33	-0.70	2.83	3.67	-0.10	1.50	29.73
Fund 2016	-3.38	-0.49	2.81	0.14	4.80	-4.62	6.21	2.43	1.37	-0.72	0.30	2.25	11.12
Benchmark	-3.63	-0.08	3.62	0.87	3.94	-3.36	4.10	1.32	1.11	-1.63	0.15	2.14	8.50

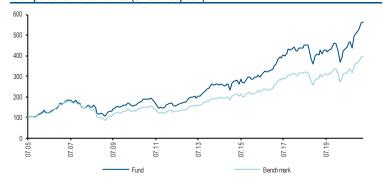
Classification

Asset type	Single Manager - Traditional
Region	Switzerland
Style	Blend

Fund Facts

NAV	689.68
Share Class Currency	CHF
Share Class Currency Hedged	No
Share Class Inception Date	19.08.2005
Registration	AT/CH/DE/ES/FR/UK/IT/LU/NL
Quotation	Daily
Domicile	Luxembourg
ISIN / Bloomberg	LU0636979667 / MBESMIC LX
Valoren / WKN	13134667 / A1JHAD
Lipper ID	68123225
Target Clients	Institutionals
Subscription / Redemption	Daily / Daily
Subscription: Notice / Settlement	0 Business Day / 2 Business Days
Redemption: Notice / Settlement	0 Business Day / 4 Business Days
Mgmt. Fee	0.75%
Minimum Investment	1'000'000 EUR
Fund Size (in share class ccy)	1209.77 million CHF
Fund Legal Type	SICAV
Legal Status	Open-ended
Dividends Distribution Policy	Capitalised
Benchmark	SPI EXTRA
TER 31.12.2020	1.00%

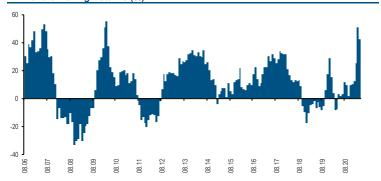
Comparative Performance (since inception)



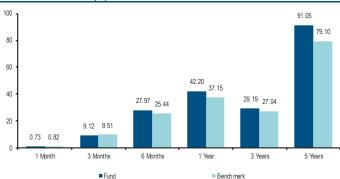
Statistics Fund Benchmark Last Month Return (%) 0.73 0.82 Last 3 Months Return (%) 9.12 9.51

Last 3 Months Return (%)	9.12	9.51
YTD Return (%)	10.63	9.78
Return since inception (%)	462.18	298.54
Annualized Return (since inception) (%)	11.63	9.21
Annualized Volatility (since inception) (%)*	16.38	15.02
Tracking Error (since inception) (%)*	3.91	
Sharpe Ratio (since inception)*	0.70	
Information Ratio (since inception)*	0.62	
Alpha (since inception) (%)*	1.84	
Beta (since inception)*	1.06	
Correlation (since inception)*	0.97	
Active Share (%)	46.08	
*Based on monthly data		

12 Months Rolling Returns (%)



Cumulative Returns (%)



Risk Information

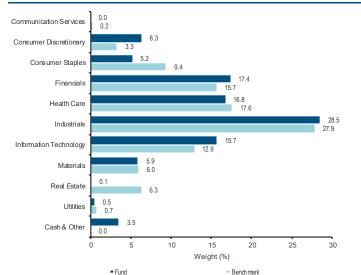
Investments in equities are subject to market risks which will not be hedged. The fund may invest in securities which are less liquid because buyers/sellers are not always in sufficient numbers to trade these securities readily or because they hold a large portion of their shares. The fund may invest beyond its primary universe which may result in additional risks. Investments in share-classes that are not denominated in the fund base currency are exposed to losses and gains caused by currency fluctuations. Cash placed in time deposits or money market funds are exposed to their issuer's default risk.

Mirabaud - Equities Swiss Small and Mid I cap. CHF

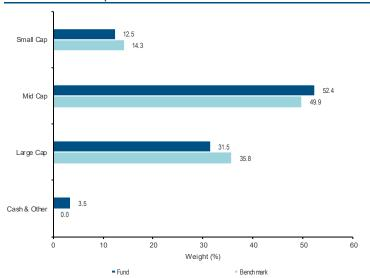


30 April 2021

Allocation - Sector



Allocation - Market Cap



Top Holdings (total 52 holdings)

Name	Weight (%)
Logitech International SA	5.2
Schindler Holding AG	4.8
Sonova Holding AG	4.7
Kuehne + Nagel International AG	4.1
Vifor Pharma AG	4.0
Chocoladefabriken Lindt & Spruengli AG	3.8
Temenos AG	3.8
Baloise Holding AG	3.1
Clariant AG	3.1
ams AG	2.9

Fund Information

Fund Inception Date	23.02.2004
Management Company	Mirabaud Asset Management (Europe) SA
Custodian	Pictet & Cie (Europe) SA
Auditor	Ernst & Young Luxembourg
Transfer Agent	FundPartner Solutions (Europe) SA
Administrator	FundPartner Solutions (Europe) SA

Representative (Switzerland): Mirabaud Asset Management (Suisse) SA
29, Boulevard Georges-Favon, 1204 Geneva, Switzerland
Paying Agent (Switzerland): Mirabaud & Cie SA
29, Boulevard Georges-Favon, 1204 Geneva, Switzerland
For additional information, please contact marketing@mirabaud-am.com.

Information per Share Class

Name	NAV	CCY	ISIN
Mirabaud - Equities Swiss Small and Mid A cap. CHF	608.43	CHF	LU0636969866
Mirabaud - Equities Swiss Small and Mid D cap. CHF	153.69	CHF	LU1425341697
Mirabaud - Equities Swiss Small and Mid D cap. GBP	272.32	GBP	LU1084154795
Mirabaud - Equities Swiss Small and Mid D dist. CHF	129.41	CHF	LU1425341770
Mirabaud - Equities Swiss Small and Mid G cap. CHF	137.57	CHF	LU2036894546
Mirabaud - Equities Swiss Small and Mid I cap. CHF	689.68	CHF	LU0636979667

.....

Name	NAV	CCY	ISIN
Mirabaud - Equities Swiss Small and Mid I cap. EUR	194.09	EUR	LU1115429026
Mirabaud - Equities Swiss Small and Mid I dist. CHF	190.17	CHF	LU1425341424
Mirabaud - Equities Swiss Small and Mid N cap. CHF	130.86	CHF	LU1708484974
Mirabaud - Equities Swiss Small and Mid N cap. EUR	141.75	EUR	LU1708484628
Mirabaud - Equities Swiss Small and Mid N dist. CHF	128.48	CHF	LU1708485195

Disclaimer

This document contains information concerning collective investment schemes (hereinafter "funds") that are only available for distribution in the countries where these funds have been registered. This document is for the exclusive use of the individual to whom it has been given and may not be either copied or transferred to third parties. In addition, this document is not intended for any person who is a citizen or resident of any jurisdiction where the publication, distribution or use of the information contained in this becoment has been drawn for sources deemed reliable. However, the accuracy or completeness of the information contained in this document has been drawn for sources deemed reliable. However, the accuracy or completeness of the information contained in this document has been drawn be sourced because or completeness of the information contained in this document in this document has been drawn because or completeness of the information contained in this document in this document has been drawn because or completeness of the information contained in this document in this document has been drawn because or completeness of the information contained in this document i



Asset Management

30 April 2021

Objective & Strategy

Mirabaud Swiss Alpha Plus is a traditional fund with an innovative downside protection mechanism aimed at capturing most of the upside of the Swiss equity market and limiting the downside during bear markets, using options and futures. The fund will always be at least 50% invested in Swiss equities. The fund aims to achieve higher risk adjusted return than the SPI Index® over a full cycle, by active management and stock selection based on bottom-up analysis of companies'fundamentals in the universe (large and mid). The strategy of the Fund is also to integrate Environmental, Social and Corporate Governance (ESG) analysis, which emphasize long-term performance objectives and identifies business opportunities arising from sustainability models.

Investment Manager

Daniele Scilingo, Head of Swiss Equities, joined Mirabaud Asset Management in 2020 from nanos investment ag, the firm he founded in 2017, where he advised family offices and HNWI on concentrated Swiss quality stock portfolios. With three decades of investment experience, Scilingo spent 15 years at Pictet Asset Management in Zurich and London. As a director he successfully led the build-up and expansion of the Swiss Equities franchise in Zurich. In London, he expanded his experience into European and global equities as well as international business management. Prior to Pictet, Scilingo also spent a decade at Vontobel as a sell-side analyst for Swiss equities.

Monthly & Yearly Performances (%)

	Jan	Feb	Mar	Apr	May	Jun	Jul	Aug	Sep	Oct	Nov	Dec	Year
Fund 2021	-0.28	0.13	4.01	-1.17									2.64
Benchmark	-1.01	-0.44	6.70	1.17									6.39
Fund 2020	-1.42	-7.95	-10.93	5.64	4.38	0.85	-1.47	2.63	0.57	-6.45	13.69	2.51	-0.35
Benchmark	0.26	-7.56	-4.86	5.18	2.86	1.55	-0.23	2.03	0.52	-5.74	8.41	2.50	3.82
Fund 2019	6.90	3.21	0.72	4.59	-3.83	3.50	0.50	-1.61	2.94	1.59	4.17	1.69	26.71
Benchmark	6.96	4.28	2.52	4.39	-1.62	3.75	0.73	-0.03	1.43	0.85	2.75	1.27	30.59
Fund 2018	0.69	-3.53	-1.66	2.92	-1.47	0.57	4.69	-2.17	0.66	-5.13	-2.46	-6.71	-13.30
Benchmark	-0.13	-4.46	-0.67	3.29	-3.42	1.60	5.53	-1.45	0.63	-1.59	-0.89	-6.74	-8.57
Fund 2017	-0.11	2.56	1.86	3.90	1.74	0.01	1.85	-1.47	3.14	0.65	0.70	1.73	17.74
Benchmark	1.09	3.35	2.89	3.51	2.73	-1.18	1.80	-1.29	2.65	1.50	0.67	0.72	19.92
Fund 2016	-5.73	-3.14	-0.36	2.15	3.39	-5.16	0.49	2.67	0.18	-1.24	2.56	4.15	-0.65
Benchmark	-5.31	-4.20	0.81	3.01	3.74	-2.56	1.94	0.99	-0.36	-3.43	0.52	3.97	-1.41

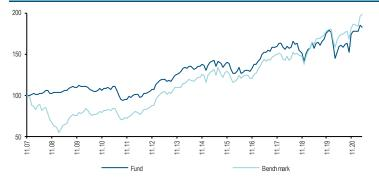
Classification

Asset type	Single Manager - Other funds for traditional investments
Region	Switzerland
Style	Traditional - Active Hedging

Fund Facts

NAV	16533.36
Share Class Currency	CHF
Share Class Currency Hedged	No
Share Class Inception Date	30.11.2007
Registration	CH
Quotation	Daily
Domicile	Switzerland
ISIN / Bloomberg	CH0034533817 / DMSEASQ SW
Valoren / WKN	3453381 / A12EYP
Lipper ID	65123702
Target Clients	Institutionals
Subscription / Redemption	Daily / Daily
Subscription: Notice / Settlement	0 Business Day / 3 Business Days
Redemption: Notice / Settlement	0 Business Day / 3 Business Days
Mgmt. / Perf. Fees	0.50% / 15.0% High Water Mark
Minimum Investment	1'000'000 CHF
Fund Size (in share class ccy)	21.52 million CHF
Fund Legal Type	FCP
Legal Status	Open-ended
Dividends Distribution Policy	Distributed
Benchmark	Swiss Performance Index TR
TER 31.12.2020	0.76%

Comparative Performance (since inception)



Statistics Fund Benchmark Last Month Return (%) Last 3 Months Return (%) 2.93 7.48 YTD Return (%) 2.64 6.39 Return since inception (%) 82 38 98.18 Annualized Return (since inception) (%) 4.58 5.23 Annualized Volatility (since inception) (%)* 9.96 12.94 Tracking Error (since inception) (%)* 8.52 Sharpe Ratio (since inception) 0.47 Information Ratio (since inception)* -0.08 Alpha (since inception) (%)* 1 41 0.58 Beta (since inception)* Correlation (since inception)' 0.75

12 Months Rolling Returns (%)



Cumulative Returns (%)

Active Share (%)
*Based on monthly data

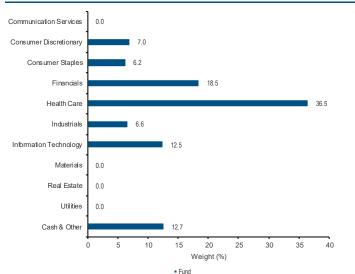


Risk Information

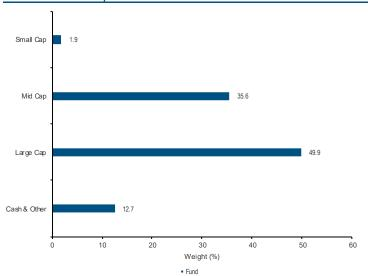
Investments in equities are subject to market risks which will not be hedged. The fund may invest in securities which are less liquid because buyers/sellers are not always in sufficient numbers to trade these securities readily or because they hold a large portion of their shares. The fund may invest beyond its primary universe which may result in additional risks. Investments in share-classes that are not denominated in the fund base currency are exposed to losses and gains caused by currency fluctuations. Cash placed in time deposits or money market funds are exposed to their issuer's default risk.

30 April 2021

Allocation - Sector



Allocation - Market Cap



Top Holdings (total 24 holdings)

Name	Weight (%)
Roche Holding AG	18.2
Novartis AG	8.8
Nestle SA	5.1
Cie Financiere Richemont SA	5.1
UBS Group AG	4.9
Vifor Pharma AG	4.0
HBM Healthcare Investments AG	3.9
Temenos AG	3.8
Idorsia Ltd	3.3
Baloise Holding AG	3.3

Fund Information

Fund Inception Date	30.11.2007
Management Company	Mirabaud Asset Management (Suisse) SA
Custodian	Banque Pictet & Cie SA
Auditor	Ernst & Young SA

For additional information, please contact marketing@mirabaud-am.com.

Information per Share Class

Name	NAV	CCY	ISIN
Mirabaud Swiss Alpha Plus A dist. CHF	158.68	CHF	CH0034533676
Mirabaud Swiss Alpha Plus B dist. CHF	139.84	CHF	CH0227792055
Mirabaud Swiss Alpha Plus I dist. CHF	15,259.32	CHF	CH0227792063

Name	NAV	CCY	ISIN
Mirabaud Swiss Alpha Plus N dist. CHF	112.73	CHF	CH0401018962
Mirabaud Swiss Alpha Plus Q dist. CHF	16,533.36	CHF	CH0034533817

Disclaimer

Mirabaud - Equities Asia Ex Japan I cap. USD



Asset Management 30 April 2021

Objective & Strategy

The objective of the Fund is to achieve capital appreciation over the long-term by investing at least two thirds of its assets in shares or other securities issued by companies that have their registered office or are carrying out the majority of their business in Asia excluding Japan. The benchmark of the Fund is the MSCI AC Asia ex Japan Daily Total Return with Net Dividends Reinvested Index. Prior to July 1st, 2012, the Benchmark was the MSCI AC Asia Daily Total Return with Net Dividends Reinvested Index and the fund was outsourced to an external manager

Investment Manager

The Mirabaud - Equities Asia ex Japan Fund is managed by Lead Portfolio Manager, Charles Walsh, and Deputy Portfolio Manager, Bryony Deuchars, who joined Mirabaud in 2012 and 2020 respectively. Walsh started his career in 1994 at The Economist Intelligence Unit, before moving to Hermes in 1998 as a Global Emerging Markets portfolio manager. Prior to joining Mirabaud, Deuchars worked at Aviva Investors as an Emerging Markets Portfolio Manager. Deuchars began her investment career at West LB Asset Management in 2004. Both Walsh and Deuchars are CFA Charterholders.

Monthly & Yearly Performances (%)

	Jan	Feb	Mar	Apr	May	Jun	Jul	Aug	Sep	Oct	Nov	Dec	Year
Fund 2021	4.39	2.26	-4.58	1.31	-			_					3.20
Benchmark	4.08	1.25	-2.54	2.48									5.25
Fund 2020	-4.52	-2.59	-12.28	8.81	-3.16	8.50	8.09	2.49	-3.14	3.50	11.99	7.83	25.09
Benchmark	-4.45	-2.87	-12.05	8.96	-1.16	8.37	8.50	3.55	-1.50	2.79	8.04	6.80	25.02
Fund 2019	7.55	2.04	0.81	1.50	-8.88	7.92	-1.74	-7.50	0.61	4.71	0.56	8.03	14.87
Benchmark	7.31	2.09	1.72	1.90	-8.53	6.58	-1.77	-4.38	1.67	4.55	0.25	6.65	18.17
Fund 2018	7.35	-5.02	-2.81	0.00	0.65	-4.75	-0.75	-1.73	-1.91	-10.94	7.04	-2.97	-15.93
Benchmark	7.56	-4.98	-1.51	0.71	-1.32	-4.79	0.84	-1.02	-1.38	-10.85	5.31	-2.71	-14.37
Fund 2017	6.31	2.79	2.59	2.72	5.86	2.01	5.13	2.25	0.00	5.81	1.75	1.26	45.74
Benchmark	6.20	3.39	3.27	2.18	4.35	1.59	5.35	1.33	-0.12	4.72	0.63	2.70	41.72
Fund 2016	-8.59	-1.20	10.71	-2.58	-1.13	1.88	5.34	3.87	1.40	-1.64	-3.34	-2.37	1.05
Benchmark	-7.64	-0.93	11.23	-0.90	-1.33	2.67	4.85	3.37	1.63	-1.52	-2.88	-2.05	5.44

Classification

Asset type	Single Manager - Traditional
Region	Asia (excluding Japan)
Style	Blend

Fund Facts

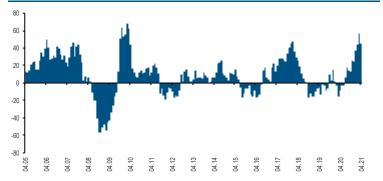
NAV	350.69
Share Class Currency	USD
Share Class Currency Hedged	No
Share Class Inception Date	01.04.2004
Registration	CH / DE / ES / FR / UK / IE / IT / LU / NL
Quotation	Daily
Domicile	Luxembourg
ISIN / Bloomberg	LU0230807371 / MIRASII LX
Valoren / WKN	2282997 / A0M8BD
Lipper ID	65025975
Target Clients	Institutionals
Subscription / Redemption	Daily / Daily
Subscription: Notice / Settlement	1 Business Day / 2 Business Days
Redemption: Notice / Settlement	1 Business Day / 3 Business Days
Mgmt. Fee	0.75%
Minimum Investment	1'000'000 EUR
Fund Size (in share class ccy)	206.81 million USD
Fund Legal Type	SICAV
Legal Status	Open-ended
Dividends Distribution Policy	Capitalised
Benchmark	MSCI AC Asia / AC Asia Ex Jap TR Net USD
TER 31.12.2020	1.01%

Comparative Performance (since inception)

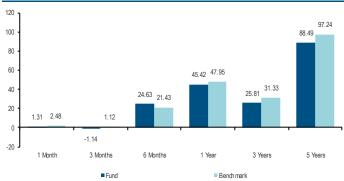


Statistics	Fund	Benchmark
Last Month Return (%)	1.31	2.48
Last 3 Months Return (%)	-1.14	1.12
YTD Return (%)	3.20	5.25
Return since inception (%)	250.78	201.17
Annualized Return (since inception) (%)	7.63	6.67
Annualized Volatility (since inception) (%)*	19.46	16.77
Tracking Error (since inception) (%)*	6.25	
Sharpe Ratio (since inception)*	0.31	
Information Ratio (since inception)*	0.15	
Alpha (since inception) (%)*	0.59	
Beta (since inception)*	1.10	
Correlation (since inception)*	0.95	
Active Share (%)	73.72	
*Based on monthly data		

12 Months Rolling Returns (%)



Cumulative Returns (%)



Risk Information

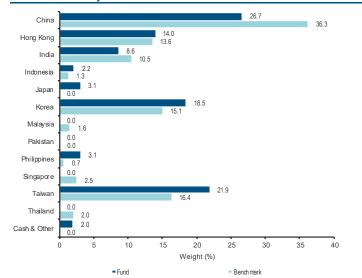
Investments in equities are subject to market and currency risks that won't be hedged. The fund may invest in emerging markets that may be more volatile and expose to higher operational risk than equity markets of well established economies. The fund may invest in equities through structured instruments that would loose their value if their issuer was to default and be unable to meet its contractual obligations. The fund may invest in securities that are less liquid because buyers/sellers are not always in sufficient numbers to trade these securities readily or because they hold a large portion of their shares. The fund may invest beyond its primary universe which may result in additional risks. Investments in China A Shares in Mainland China are performed through the Shanghai-Hong Kong Stock Connect which may entail additional quota limitation, clearing and settlement, regulatory, operational and counterparty risks. Financial derivative instruments may be used as part of the investment process, which may increase the fund volatility and expose the fund to the risk of default of its counterparties. Investments in share-classes that are not denominated in the fund base currency are exposed to losses and gains caused by currency fluctuations. Cash placed in time deposits or money market funds are exposed to their issuer default risk.

Mirabaud - Equities Asia Ex Japan I cap. USD

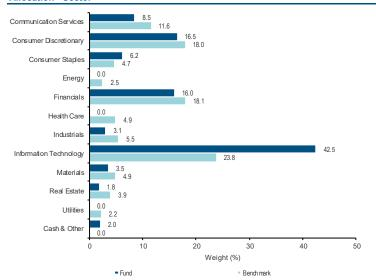


30 April 2021

Allocation - Country



Allocation - Sector



Top Holdings (total 28 holdings)

Name	Weight (%)
Taiwan Semiconductor Manufacturing Co Ltd	9.8
Tencent Holdings Ltd	8.5
Samsung Electronics Co Ltd	7.5
AIA Group Ltd	5.8
MediaTek Inc	5.1
SK hynix Inc	3.8
Tata Consultancy Services Ltd	3.7
LG Household & Health Care Ltd	3.6
Trip.com Group Ltd	3.5
LG Chem Ltd	3.5

Fund Information

Fund Inception Date	01.04.2004
Management Company	Mirabaud Asset Management (Europe) SA
Custodian	Pictet & Cie (Europe) SA
Auditor	Ernst & Young Luxembourg
Transfer Agent	FundPartner Solutions (Europe) SA
Administrator	FundPartner Solutions (Europe) SA

Representative (Switzerland): Mirabaud Asset Management (Suisse) SA
29, Boulevard Georges-Favon, 1204 Geneva, Switzerland
Paying Agent (Switzerland): Mirabaud & Cie SA
29, Boulevard Georges-Favon, 1204 Geneva, Switzerland
For additional information, please contact marketing@mirabaud-am.com.

Information per Share Class

Name	NAV	CCY	ISIN
Mirabaud - Equities Asia Ex Japan A cap. EUR	-	EUR	LU0334011839
Mirabaud - Equities Asia Ex Japan A cap. USD	-	USD	LU0187024954
Mirabaud - Equities Asia Ex Japan D cap. GBP	-	GBP	LU0972916752
Mirabaud - Equities Asia Ex Japan I cap. EUR	-	EUR	LU0334012050

.....

Name	NAV	CCY	ISIN
Mirabaud - Equities Asia Ex Japan I cap. USD	350.69	USD	LU0230807371
Mirabaud - Equities Asia Ex Japan N cap. EUR	-	EUR	LU1708485351
Mirabaud - Equities Asia Ex Japan N cap. USD	-	USD	LU1708485278

Disclaimer

Mirabaud - Equities Global Emerging Markets I cap. USD



Asset Management

30 April 2021



Objective & Strategy

The objective of the Sub-Fund is to maximise the return by investing at least seventy percent (70%) of its total net assets in equities and equity related securities of issuers that have their registered office or are carrying out the majority of their business in emerging markets including countries in Asia, Latam and EMEA. The benchmark of the Sub-Fund is the MSCI Emerging Markets Total Return with Net Dividends Reinvested Index. There is however no intention to reproduce its composition when selecting securities.

Investment Manager

Charles Walsh and Bryony Deuchars, Portfolio Managers in the Global Emerging Markets Equities team, co-manage the Mirabaud - Equities Global Emerging Markets Fund. Walsh joined Mirabaud in 2012 from Hermes where he worked as a Global Emerging Markets Portfolio Manager. He started his career in 1994 at The Economist Intelligence Unit. Prior to joining Mirabaud in 2020, Deuchars worked at Aviva Investors as a Global Emerging Markets Portfolio Manager. Deuchars began her investment career at West LB Asset Management in 2004. Both Walsh and Deuchars are CFA Charterholders.

Monthly & Yearly Performances (%)

	Jan	Feb	Mar	Apr	May	Jun	Jul	Aug	Sep	Oct	Nov	Dec	Year
Fund 2021	2.09	0.71	-3.25	1.69	-			_	-				1.14
Benchmark	3.07	0.76	-1.51	2.49									4.83
Fund 2020	-3.13	-4.64	-14.19	8.78	-1.96	8.47	8.30	1.84	-3.14	3.55	14.16	8.67	25.84
Benchmark	-4.66	-5.27	-15.40	9.16	0.77	7.35	8.94	2.21	-1.60	2.06	9.25	7.35	18.31
Fund 2019	8.05	1.24	0.72	2.48	-8.44	7.79	-1.55	-5.80	0.62	3.77	1.08	8.34	18.18
Benchmark	8.77	0.22	0.84	2.11	-7.26	6.24	-1.22	-4.88	1.91	4.22	-0.14	7.46	18.44
Fund 2018	7.81	-4.48	-3.21	-1.30	-1.09	-4.88	0.41	-4.95	-1.85	-9.87	5.86	-2.64	-19.45
Benchmark	8.33	-4.61	-1.86	-0.44	-3.54	-4.15	2.20	-2.70	-0.53	-8.71	4.12	-2.66	-14.58
Fund 2017	5.37	2.19	2.68	2.69	4.80	1.83	5.37	2.44	0.31	5.24	2.54	1.64	43.90
Benchmark	5.47	3.06	2.52	2.19	2.96	1.01	5.96	2.23	-0.40	3.51	0.20	3.59	37.28
Fund 2016	-8.63	1.41	10.91	-0.55	-1.84	2.78	4.56	4.91	1.30	-0.77	-5.09	-0.75	7.12
Benchmark	-6.49	-0.16	13.23	0.54	-3.73	4.00	5.03	2.49	1.29	0.24	-4.60	0.22	11.19

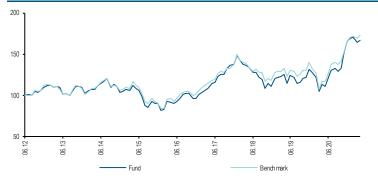
Classification

Asset type	Single Manager - Traditional
Region	Emerging Markets
Style	Blend

Fund Facts

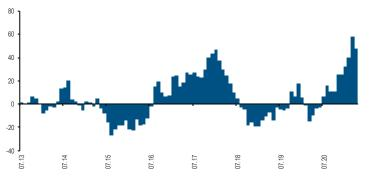
NAV	167.14
Share Class Currency	USD
Share Class Currency Hedged	No
Share Class Inception Date	03.07.2012
Registration	CH/DE/ES/FR/UK/IE/IT/LU/NL/SE/ DK/FI/NO
Quotation	Daily
Domicile	Luxembourg
ISIN / Bloomberg	LU0800193863 / MEGEMIU LX
Valoren / WKN	18885400 / A1J7VU
Lipper ID	68160843
Target Clients	Institutionals
Subscription / Redemption	Daily / Daily
Subscription: Notice / Settlement	1 Business Day / 2 Business Days
Redemption: Notice / Settlement	1 Business Day / 3 Business Days
Mgmt. Fee	0.75%
Minimum Investment	1'000'000 EUR
Fund Size (in share class ccy)	90.52 million USD
Fund Legal Type	SICAV
Legal Status	Open-ended
Dividends Distribution Policy	Capitalised
Benchmark	MSCI Emerging Markets TR Net USD
TER 31.12.2020	1.01%

Comparative Performance (since inception)



Statistics Fund **Benchmark** Last Month Return (%) 1 69 Last 3 Months Return (%) -0.92 YTD Return (%) 1.14 4.83 Return since inception (%) 67.14 72.99 Annualized Return (since inception) (%) 5.99 6.41 Annualized Volatility (since inception) (%)* 16.87 Tracking Error (since inception) (%)* 4.52 Sharpe Ratio (since inception)* 0.30 Information Ratio (since inception)* -0.09Alpha (since inception) (%)* -0.471.02 Beta (since inception)* Correlation (since inception)* 0.96

12 Months Rolling Returns (%)



Cumulative Returns (%)

Active Share (%)



Risk Information

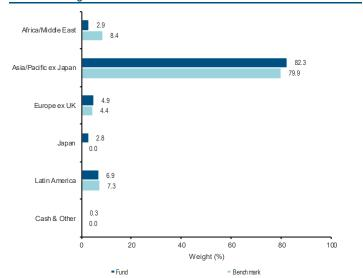
Investments in equities are subject to market and currency risks that won't be hedged. The fund may invest in emerging markets that may be more volatile and expose to higher operational risk than equity markets of well established economies. The fund may invest in equities through structured instruments that would loose their value if their issuer was to default and be unable to meet its contractual obligations. The fund may invest in securities that are less liquid because buyers/sellers are not always in sufficient numbers to trade these securities readily or because they hold a large portion of their shares. The fund may invest beyond its primary universe which may result in additional risks. Investments in China A Shares in Mainland China are performed through the Shanghai-Hong Kong Stock Connect which may entail additional quotal limitation, clearing and settlement, regulatory, operational and counterparty risks. Financial derivative instruments may be used as part of the investment process, which may increase the fund volatility and expose the fund to the risk of default of its counterparties. Investments in share-classes that are not denominated in the fund base currency are exposed to losses and gains caused by currency fluctuations. Cash placed in time deposits or money market funds are exposed to their issuer default risk.

Mirabaud - Equities Global Emerging Markets I cap. USD

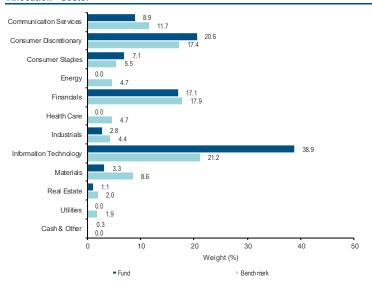


30 April 2021

Allocation - Region



Allocation - Sector



Top Holdings (total 33 holdings)

Name	Weight (%)
Taiwan Semiconductor Manufacturing Co Ltd	9.3
Tencent Holdings Ltd	7.6
Samsung Electronics Co Ltd	6.3
MediaTek Inc	4.5
SK hynix Inc	3.8
Tata Consultancy Services Ltd	3.4
LG Chem Ltd	3.3
Sands China Ltd	3.2
AIA Group Ltd	3.2
Parade Technologies Ltd	3.2

Fund Information

Fund Inception Date	03.07.2012
Management Company	Mirabaud Asset Management (Europe) SA
Custodian	Pictet & Cie (Europe) SA
Auditor	Ernst & Young Luxembourg
Transfer Agent	FundPartner Solutions (Europe) SA
Administrator	FundPartner Solutions (Europe) SA

Representative (Switzerland): Mirabaud Asset Management (Suisse) SA
29, Boulevard Georges-Favon, 1204 Geneva, Switzerland
Paying Agent (Switzerland): Mirabaud & Cie SA
29, Boulevard Georges-Favon, 1204 Geneva, Switzerland
For additional information, please contact marketing@mirabaud-am.com.

Information per Share Class

Name	IVAV	CCI	ISIN
Mirabaud - Equities Global Emerging Markets A cap. GBP	160.49	GBP	LU0874829103
Mirabaud - Equities Global Emerging Markets A cap. USD	155.72	USD	LU0800193780
Mirabaud - Equities Global Emerging Markets D cap. GBP	-	GBP	LU0952534583
Mirabaud - Equities Global Emerging Markets I cap. USD	167.14	USD	LU0800193863

NAV CCV

ISIN

Name	NAV	CCY	ISIN
Mirabaud - Equities Global Emerging Markets I dist. USD	-	USD	LU1001510061
Mirabaud - Equities Global Emerging Markets N cap. EUR	-	EUR	LU1708483653
Mirabaud - Equities Global Emerging Markets N cap, USD	-	USD	LU1708483570

Disclaimer

Mirabaud - Discovery Europe I cap. EUR



Asset Management

30 April 2021



Objective & Strategy

The objective of the Sub-Fund is to achieve medium to long-term capital appreciation, by investing primarily, directly or indirectly in equities and equity-type transferable securities of small and medium-sized companies having their registered office in Europe, or carrying the majority of their activities in Europe or generating the majority of their revenue from Europe or listed on a European regulated market. These companies may include European emerging market companies and Russian companies. Mirabaud – Discovery Europe was previously known as Mirabaud – Equities Pan Europe Small and Mid. The name change was effective as of 02/09/2019. The Sub-Fund strategy remains the same.

Investment Manager

Hywel Franklin is head of European Equities at Mirabaud Asset Management. He is responsible for managing the Mirabaud Equities European Small and Mid Cap products. Prior to joining Mirabaud, Franklin was a Senior Portfolio Manager at UBS and held a number of roles including Head of Global Smaller Companies, Portfolio Manager/Analyst Global Equities, and Head of Thematic Equities. Franklin holds an MA degree in French and German from the University of Oxford and is a CFA charterholder.

Monthly & Yearly Performances (%)

	Jan	Feb	Mar	Apr	May	Jun	Jul	Aug	Sep	Oct	Nov	Dec	Year
Fund 2021	-0.34	6.25	5.21	7.46	Ţ			Ĭ					19.71
Benchmark	0.41	3.86	5.15	3.72									13.73
Fund 2020	-1.00	-6.62	-19.38	14.96	3.41	-0.39	4.19	6.36	-3.11	-2.16	14.94	7.01	14.03
Benchmark	-1.72	-8.05	-21.28	11.37	5.15	1.32	1.11	5.70	-0.59	-4.40	15.13	5.96	4.58
Fund 2019	9.40	2.00	-0.32	4.44	-2.27	2.79	-1.92	-1.90	0.16	-0.18	4.46	7.33	25.87
Benchmark	8.99	3.38	1.35	4.62	-5.88	2.92	-0.15	-1.69	3.53	2.49	4.59	4.24	31.44
Fund 2018	3.42	-3.97	-0.17	2.46	5.13	-0.50	-0.31	1.40	-4.12	-11.53	-4.29	-8.36	-20.08
Benchmark	1.94	-2.88	-1.71	4.13	1.67	-1.11	1.34	-0.54	-1.88	-7.59	-3.42	-6.42	-15.86
Fund 2017	0.97	1.52	1.95	5.52	2.25	-3.41	1.63	-0.31	5.71	3.42	-0.96	0.96	20.63
Benchmark	0.90	3.25	2.66	4.84	1.01	-2.46	1.07	-0.61	4.52	2.08	-1.85	2.42	19.03
Fund 2016	-6.91	-3.18	3.52	-1.04	5.79	-7.61	7.53	0.21	2.60	-2.91	0.26	3.87	0.87
Benchmark	-8.19	-0.55	3.27	0.77	4.18	-8.93	5.56	1.53	0.99	-2.56	1.16	4.88	0.86

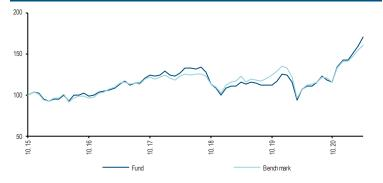
Classification

Asset type	Single Manager - Traditional
Region	Europe
Style	Blend

Fund Facts

<u> </u>	
NAV	209.14
Share Class Currency	EUR
Share Class Currency Hedged	No
Share Class Inception Date	16.11.2015
Registration	CH / DE / ES / FR / UK / IE / IT / LU / NL
Quotation	Daily
Domicile	Luxembourg
ISIN / Bloomberg	LU0334004206 / MIRPAIE LX
Valoren / WKN	3581515 / A0X8H1
Lipper ID	65098785
Target Clients	Institutionals
Subscription / Redemption	Daily / Daily
Subscription: Notice / Settlement	0 Business Day / 2 Business Days
Redemption: Notice / Settlement	0 Business Day / 4 Business Days
Mgmt. Fee	0.75%
Minimum Investment	1'000'000 EUR
Fund Size (in share class ccy)	109.60 million EUR
Fund Legal Type	SICAV
Legal Status	Open-ended
Dividends Distribution Policy	Capitalised
Benchmark	MSCI Europe Small Cap TR Net EUR
TER 31.12.2020	1.01%

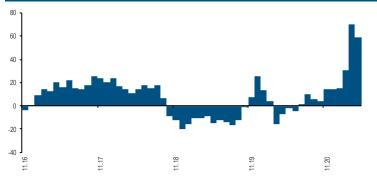
Comparative Performance (since inception)



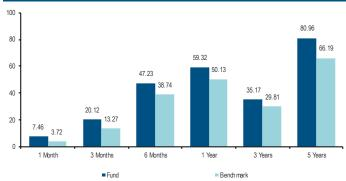
Statistics Fund Benchmark

Last Month Return (%)	7.46	3.72
Last 3 Months Return (%)	20.12	13.27
YTD Return (%)	19.71	13.73
Return since inception (%)	70.74	60.19
Annualized Return (since inception) (%)	10.31	9.02
Annualized Volatility (since inception) (%)*	18.86	17.78
Tracking Error (since inception) (%)*	6.22	
Sharpe Ratio (since inception)*	0.54	
Information Ratio (since inception)*	0.21	
Alpha (since inception) (%)*	1.50	
Beta (since inception)*	1.00	
Correlation (since inception)*	0.94	
Active Share (%)	97.44	
*Based on monthly data		

12 Months Rolling Returns (%)



Cumulative Returns (%)



Risk Information

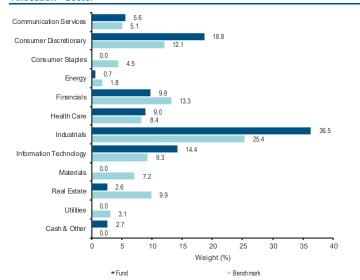
Investments in equities are subject to market and currency risks that won't be hedged. The fund may invest in emerging markets that may be more volatile and expose to higher operational risk than equity markets of well established economies. The fund may invest in equities through structured instruments that would loose their value if their issuer was to default and be unable to meet its contractual obligations. The fund may invest in securities that are less liquid because buyers/sellers are not always in sufficient numbers to trade these securities readily or because they hold a large portion of their shares. The fund may invest beyond its primary universe which may result in additional risks. Investments in China A Shares in Mainland China are performed through the Shanghai-Hong Kong Stock Connect which may entail additional quotal limitation, clearing and settlement, regulatory, operational and counterparty risks. Financial derivative instruments may be used as part of the investment process, which may increase the fund volatility and expose the fund to the risk of default of its counterparties. Investments in share-classes that are not denominated in the fund base currency are exposed to losses and gains caused by currency fluctuations. Cash placed in time deposits or money market funds are exposed to their issuer default risk.

Mirabaud - Discovery Europe I cap. EUR

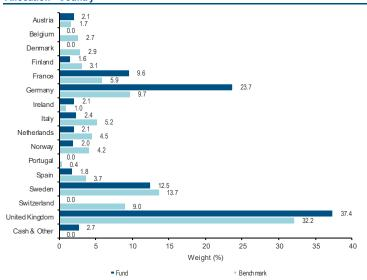


30 April 2021

Allocation - Sector



Allocation - Country



Top Holdings (total 47 holdings)

Name	Weight (%)
Marlowe Plc	6.3
Best Of The Best PLC	6.0
NORMA Group SE	5.0
AURELIUS Equity Opportunities SE & Co KGaA	3.7
Jet2 PLC	3.5
Befesa SA	3.2
Judges Scientific plc	3.0
On The Beach Group PLC	2.8
Aareal Bank AG	2.8
Focus Home Interactive SA	2.8

Fund Information

Fund Inception Date	16.11.2015
Management Company	Mirabaud Asset Management (Europe) SA
Custodian	Pictet & Cie (Europe) SA
Auditor	Ernst & Young Luxembourg
Transfer Agent	FundPartner Solutions (Europe) SA
Administrator	FundPartner Solutions (Europe) SA

Representative (Switzerland): Mirabaud Asset Management (Suisse) SA
29, Boulevard Georges-Favon, 1204 Geneva, Switzerland
Paying Agent (Switzerland): Mirabaud & Cie SA
29, Boulevard Georges-Favon, 1204 Geneva, Switzerland
For additional information, please contact marketing@mirabaud-am.com.

Information per Share Class

Name	NAV C	CY IS	SIN	Name	NAV	CCY	ISIN
Mirabaud - Discovery Europe A cap. EUR	191.89 El	UR LU033	34003224	Mirabaud - Discovery Europe I cap. EUR	209.14	EUR	LU0334004206
Mirabaud - Discovery Europe D cap. GBP	209.89 GI	BP LU130	8311924	Mirabaud - Discovery Europe N cap. EUR	132.61	EUR	LU1708485781

Disclaimer

Mirabaud - Sustainable Global High Dividend I cap. USD



Asset Management







Objective & Strategy

The objective of the fund is to achieve capital growth in the long term by investing primarily in dividend-yielding equity securities of global companies. The fund will invest, directly or indirectly, into equities and equity-type transferable securities of issuers worldwide. The choice of investments, which is based on a fundamental analysis, will not be limited to a particular geographical region, sector of the economy or currency. However, depending on market conditions, investments may be concentrated in a single sector of the economy and/or currency and/or in a limited number of geographical regions. The fund's strategy also incorporates ESG criteria, focusing on long-term performance objectives and identifying the opportunities arising from sustainability models. Mirabaud – Sustainable Global High Dividend was previously known as Mirabaud – Global Equity High Income. The name change was effective as of 24/07/2020. The fund strategy remains the same.

Investment Manager

Anu Narula heads off the Mirabaud Asset Management Global Equities team and is Lead Portfolio Manager on Mirabaud - Sustainable Global Flocus and Mirabaud - Sustainable Global High Dividend funds. Mr Narula has experience in the portfolio management industry since 2001. Prior to joining Mirabaud Asset Management in 2013, Mr Narula worked at AXA Framlington where he was lead-manager of the Global Equity High Income fund and co-manager of the Global Opportunities fund, and prior to that was the portfolio manager of the global equity part of the global macro hedge fund Cadwyn Global since 2005. He started his career at Morley Fund Management in the Global Equity team. Mr Narula holds a Bachelor's degree in Economics from the London School of Economics, holds an MBA from the London Business School and is a CFA Charterholder.

Monthly & Yearly Performances (%)

	Jan	Feb	Mar	Apr	May	Jun	Jul	Aug	Sep	Oct	Nov	Dec	Year
Fund 2021	-1.00	1.71	4.30	2.37	Ţ			Ĭ	·				7.52
Benchmark	-0.45	2.32	2.67	4.37									9.14
Fund 2020	-0.10	-7.84	-13.62	9.26	1.81	2.26	5.88	3.13	-1.97	-2.84	9.24	4.29	7.18
Benchmark	-1.10	-8.08	-13.50	10.71	4.35	3.20	5.29	6.12	-3.22	-2.43	12.33	4.64	16.25
Fund 2019	5.98	3.60	2.68	2.26	-2.33	5.09	0.08	-0.58	0.54	1.59	1.66	3.59	26.63
Benchmark	7.90	2.67	1.26	3.38	-5.93	6.55	0.29	-2.37	2.10	2.74	2.44	3.52	26.60
Fund 2018	4.21	-3.21	-1.51	-0.18	1.24	-0.06	2.98	0.91	-0.10	-7.18	1.54	-5.90	-7.63
Benchmark	5.64	-4.20	-2.14	0.95	0.12	-0.54	3.02	0.79	0.44	-7.49	1.46	-7.04	-9.42
Fund 2017	0.36	1.31	0.83	0.48	2.87	-0.50	1.55	0.71	3.08	1.54	4.05	1.59	19.29
Benchmark	2.73	2.81	1.22	1.56	2.21	0.45	2.79	0.38	1.93	2.08	1.94	1.61	23.97
Fund 2016	-4.52	-1.30	5.13	0.60	-0.17	-1.26	3.61	-0.51	0.34	-3.33	2.66	1.68	2.53
Benchmark	-6.03	-0.69	7.41	1.48	0.13	-0.61	4.31	0.34	0.61	-1.70	0.76	2.16	7.86

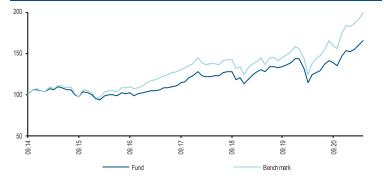
Classification

Asset type	Single Manager - Traditional
Region	Global
Style	Blend

Fund Facts

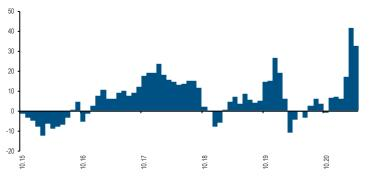
NAV	164.82
Share Class Currency	USD
Share Class Currency Hedged	No
Share Class Inception Date	13.10.2014
Registration	CH / DE / ES / FR / UK / IE / IT / LU / NL
Quotation	Daily
Domicile	Luxembourg
ISIN / Bloomberg	LU1064861070 / MGEHICU LX
Valoren / WKN	24331780 / A12EY2
Lipper ID	68282530
Target Clients	Institutionals
Subscription / Redemption	Daily / Daily
Subscription: Notice / Settlement	0 Business Day / 2 Business Days
Redemption: Notice / Settlement	0 Business Day / 4 Business Days
Mgmt. Fee	0.75%
Minimum Investment	1'000'000 EUR
Fund Size (in share class ccy)	91.16 million USD
Fund Legal Type	SICAV
Legal Status	Open-ended
Dividends Distribution Policy	Capitalised
Benchmark	MSCI AC World TR Net USD
TER 31.12.2020	1.01%

Comparative Performance (since inception)



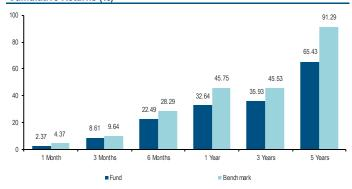
Statistics	Fund	Benchmark
Last Month Return (%)	2.37	4.37
Last 3 Months Return (%)	8.61	9.64
YTD Return (%)	7.52	9.14
Return since inception (%)	64.82	99.89
Annualized Return (since inception) (%)	7.93	11.16
Annualized Volatility (since inception) (%)*	12.40	14.34
Tracking Error (since inception) (%)*	4.30	
Sharpe Ratio (since inception)*	0.48	
Information Ratio (since inception)*	-0.75	
Alpha (since inception) (%)*	-1.33	
Beta (since inception)*	0.83	
Correlation (since inception)*	0.96	
Active Share (%)	91.62	

12 Months Rolling Returns (%)



Cumulative Returns (%)

*Based on monthly data



Risk Information

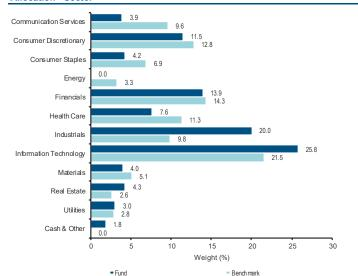
Investments in equities are subject to market and currency risks that won't be hedged. The fund may invest in emerging markets that may be more volatile and expose to higher operational risk than equity markets of well established economies. The fund may invest in equities through structured instruments that would loose their value if their issuer was to default and be unable to meet its contractual obligations. The fund may invest in securities that are less liquid because buyers/sellers are not always in sufficient numbers to trade these securities readily or because they hold a large portion of their shares. The fund may invest beyond its primary universe which may result in additional risks. Investments in China A Shares in Mainland China are performed through the Shanghai-Hong Kong Stock Connect which may entail additional quotal limitation, clearing and settlement, regulatory, operational and counterparty risks. Financial derivative instruments may be used as part of the investment process, which may increase the fund volatility and expose the fund to the risk of default of its counterparties. Investments in share-classes that are not denominated in the fund base currency are exposed to losses and gains caused by currency fluctuations. Cash placed in time deposits or money market funds are exposed to their issuer default risk.

Mirabaud - Sustainable Global High Dividend I cap. USD

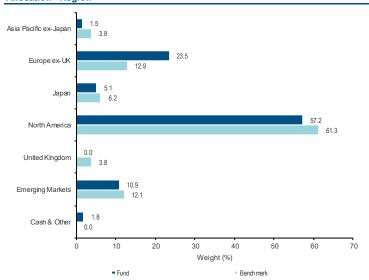


30 April 2021

Allocation - Sector



Allocation - Region



Top Holdings (total 42 holdings)

Name	Weight (%)
Carlyle Group Inc/The	5.5
Microsoft Corp	4.8
Broadcom Inc	4.4
Starbucks Corp	4.3
Cummins Inc	4.1
Union Pacific Corp	4.0
CME Group Inc	3.7
Siemens AG	3.3
Infosys Ltd	3.1
Taiwan Semiconductor Manufacturing Co Ltd	2.9

Fund Information

Fund Inception Date	20.12.2013
Management Company	Mirabaud Asset Management (Europe) SA
Custodian	Pictet & Cie (Europe) SA
Auditor	Ernst & Young Luxembourg
Transfer Agent	FundPartner Solutions (Europe) SA
Administrator	FundPartner Solutions (Europe) SA

Representative (Switzerland): Mirabaud Asset Management (Suisse) SA
29, Boulevard Georges-Favon, 1204 Geneva, Switzerland
Paying Agent (Switzerland): Mirabaud & Cie SA
29, Boulevard Georges-Favon, 1204 Geneva, Switzerland
For additional information, please contact marketing@mirabaud-am.com.

Information per Share Class

Name	NAV	CCY	ISIN
Mirabaud - Sustainable Global High Dividend A cap. CHF	149.20	CHF	LU1064860692
Mirabaud - Sustainable Global High Dividend A cap. EUR	165.73	EUR	LU1064860007
Mirabaud - Sustainable Global High Dividend A cap. USD	155.43	USD	LU1008513340
Mirabaud - Sustainable Global High Dividend A dist. CHF	120.48	CHF	LU1064860775
Mirabaud - Sustainable Global High Dividend A dist. EUR	133.81	EUR	LU1064860189
Mirabaud - Sustainable Global High Dividend A dist. GBP	143.06	GBP	LU1064860429
Mirabaud - Sustainable Global High Dividend A dist. USD	118.02	USD	LU1064859926
Mirabaud - Sustainable Global High Dividend D cap. GBP	190.29	GBP	LU1064860858
Mirabaud - Sustainable Global High Dividend D dist. GBP	133.39	GBP	LU1064860932

Name	NAV	CCY	ISIN
Mirabaud - Sustainable Global High Dividend I cap. USD	164.82	USD	LU1064861070
Mirabaud - Sustainable Global High Dividend I dist. GBP	150.99	GBP	LU1064861583
Mirabaud - Sustainable Global High Dividend N cap. CHF	131.54	CHF	LU1708482689
Mirabaud - Sustainable Global High Dividend N cap. EUR	138.84	EUR	LU1708482416
Mirabaud - Sustainable Global High Dividend N cap. USD	135.39	USD	LU1708482259
Mirabaud - Sustainable Global High Dividend N dist. CHF	118.68	CHF	LU1708482762
Mirabaud - Sustainable Global High Dividend N dist. EUR	123.41	EUR	LU1708482507
Mirabaud - Sustainable Global High Dividend N dist. USD	123.96	USD	LU1708482333

Disclaimer

This document contains information concerning collective investment schemes (hereinafter "funds") that are only available for distribution in the countries where these funds have been registered. This document is for the exclusive use of the individual to whom it has been given and may not be either copied or transferred to third parties. In addition, this document is not intended for any person who is a citizen or resident of any jurisdiction where the publication, distribution or use of the information contained herein would be subject to any restrictions or limitations. The contents of this document are for information purposes only and shall not be construed as an offer or a recommendation to subscribe fund unlist or shares, or invest in any other financial instrument. The information contained in this document has been drawn be some sources deemed reliable. However, the accuracy or completeness of the information contained in this document in this document has been drawn be sourced or completeness of the information contained in this document in this docum

Mirabaud - Sustainable Global Focus I cap. USD



Asset Management

30 April 2021



Objective & Strategy

The objective of the fund is to provide superior long-term capital growth by investing primarily in a concentrated portfolio of companies worldwide, placing a focus on multi-thematic opportunities with both financial and sustainable advantages. As part of a long-term approach, an environmental, social and governance (ESG) analysis is integrated into the stock selection process. Sustainable Global Focus was previously known as Mirabaud - Equities Global Focus. The name change was effective as of 24/07/2020. The fund strategy remains the same.

Investment Manager

Anu Narula heads off the Mirabaud Asset Management Global Equities team and is Lead Portfolio Manager on Mirabaud - Sustainable Global Flogus and Mirabaud - Sustainable Global High Dividend funds. Mr Narula has experience in the portfolio management industry since 2001. Prior to joining Mirabaud Asset Management in 2013, Mr Narula worked at AXA Framlington where he was lead-manager of the Global Equity High Income fund and co-manager of the Global Opportunities fund, and prior to that was the portfolio manager of the global equity part of the global macro hedge fund Cadwyn Global since 2005. He started his career at Morley Fund Management in the Global Equity team. Mr Narula holds a Bachelor's degree in Economics from the London School of Economics, holds an MBA from the London Business School and is a CFA Charterholder.

Monthly & Yearly Performances (%)

	Jan	Feb	Mar	Apr	May	Jun	Jul	Aug	Sep	Oct	Nov	Dec	Year
Fund 2021	-1.09	2.91	0.56	3.70	_			_	-				6.16
Benchmark	-0.45	2.32	2.67	4.37									9.14
Fund 2020	-0.71	-6.69	-12.86	8.67	4.75	3.40	6.73	5.31	-2.53	-1.48	9.17	3.76	16.16
Benchmark	-1.10	-8.08	-13.50	10.71	4.35	3.20	5.29	6.12	-3.22	-2.43	12.33	4.64	16.25
Fund 2019	7.05	3.60	3.68	3.14	-2.26	5.84	0.93	-2.16	-0.28	0.13	2.09	4.12	28.58
Benchmark	7.90	2.67	1.26	3.38	-5.93	6.55	0.29	-2.37	2.10	2.74	2.44	3.52	26.60
Fund 2018	7.02	-0.68	-0.48	-1.39	1.82	1.06	2.84	1.69	1.87	-7.04	3.50	-6.03	3.39
Benchmark	5.64	-4.20	-2.14	0.95	0.12	-0.54	3.02	0.79	0.44	-7.49	1.46	-7.04	-9.42
Fund 2017	3.79	1.76	0.97	2.75	2.16	-0.12	2.67	2.19	2.76	0.11	3.76	1.96	27.67
Benchmark	2.73	2.81	1.22	1.56	2.21	0.45	2.79	0.38	1.93	2.08	1.94	1.61	23.97
Fund 2016	-6.27	-4.33	4.70	-0.15	1.58	-1.10	2.53	-1.13	1.36	-2.87	0.66	-0.72	-6.06
Benchmark	-6.03	-0.69	7.41	1.48	0.13	-0.61	4.31	0.34	0.61	-1.70	0.76	2.16	7.86

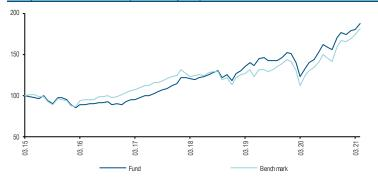
Classification

Asset type	Single Manager - Traditional
Region	Global
Style	Blend

Fund Facts

NAV	229.85
Share Class Currency	USD
Share Class Currency Hedged	No
Share Class Inception Date	13.04.2015
Registration	AT/CH/DE/ES/FR/UK/IE/IT/LU/NL/ SE/DK/FI/NO
Quotation	Daily
Domicile	Luxembourg
ISIN / Bloomberg	LU1203834004 / MIEGIUC LX
Valoren / WKN	27392476 / A14RZH
Lipper ID	68311882
Target Clients	Institutionals
Subscription / Redemption	Daily / Daily
Subscription: Notice / Settlement	0 Business Day / 2 Business Days
Redemption: Notice / Settlement	0 Business Day / 4 Business Days
Mgmt. Fee	0.75%
Minimum Investment	1'000'000 EUR
Fund Size (in share class ccy)	907.04 million USD
Fund Legal Type	SICAV
Legal Status	Open-ended
Dividends Distribution Policy	Capitalised
Benchmark	MSCI AC World TR Net USD
TER 31.12.2020	1.01%

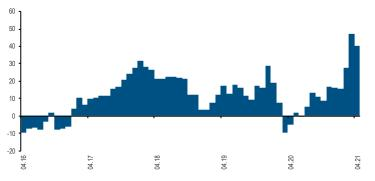
Comparative Performance (since inception)



Statistics Fund Benchmark Last Month Return (%) 3.70 4.37 Last 3 Months Return (%) 7.32 9.64 YTD Return (%) 6.16 9.14

Last 3 Months Return (%)	7.32	9.64
YTD Return (%)	6.16	9.14
Return since inception (%)	86.92	81.37
Annualized Return (since inception) (%)	10.90	10.34
Annualized Volatility (since inception) (%)*	13.36	14.66
Tracking Error (since inception) (%)*	5.26	
Sharpe Ratio (since inception)*	0.75	
Information Ratio (since inception)*	0.10	
Alpha (since inception) (%)*	2.35	
Beta (since inception)*	0.85	
Correlation (since inception)*	0.93	
Active Share (%)	92.10	

12 Months Rolling Returns (%)



Cumulative Returns (%)



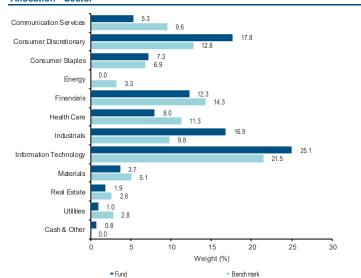
Risk Information

Investments in equities are subject to market and currency risks that won't be hedged. The fund may invest in emerging markets that may be more volatile and expose to higher operational risk than equity markets of well established economies. The fund may invest in equities through structured instruments that would lose their value if their issuer was to default and be unable to meet its contractual obligations. The fund may invest in securities that are less liquid because buyers/sellers are not always in sufficient numbers to trade these securities readily or because they hold a large portion of their shares. The fund may invest beyond its primary universe which may result in additional risks. Investments in China A Shares in Mainland China are performed through the Shanghai-Hong Kong Stock Connect which may entail additional quotal limitation, clearing and settlement, regulatory, operational and counterparty risks. Financial derivative instruments may be used as part of the investment process, which may increase the fund volatility and expose the fund to the risk of default of its counterparties. Investments in share-classes that are not denominated in the fund base currency are exposed to losses and gains caused by currency fluctuations. Cash placed in time deposits or money market funds are exposed to their issuer default risk.

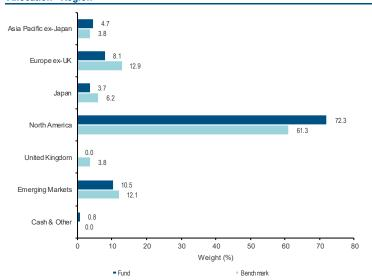


30 April 2021

Allocation - Sector



Allocation - Region



Top Holdings (total 29 holdings)

Name	Weight (%)
First Republic Bank/CA	5.9
United Rentals Inc	5.8
Zebra Technologies Corp	5.7
AIA Group Ltd	4.8
Advanced Drainage Systems Inc	4.3
NIKE Inc	4.1
TJX Cos Inc/The	4.1
Trip.com Group Ltd	4.1
Autodesk Inc	4.1
PayPal Holdings Inc	4.0

Fund Information

Fund Inception Date	20.12.2013
Management Company	Mirabaud Asset Management (Europe) SA
Custodian	Pictet & Cie (Europe) SA
Auditor	Ernst & Young Luxembourg
Transfer Agent	FundPartner Solutions (Europe) SA
Administrator	FundPartner Solutions (Europe) SA

Representative (Switzerland): Mirabaud Asset Management (Suisse) SA
29, Boulevard Georges-Favon, 1204 Geneva, Switzerland
Paying Agent (Switzerland): Mirabaud & Cie SA
29, Boulevard Georges-Favon, 1204 Geneva, Switzerland
For additional information, please contact marketing@mirabaud-am.com.

Information per Share Class

name	NAV	CCT	IOIN
Mirabaud - Sustainable Global Focus A cap. CHF	239.92	CHF	LU1203833451
Mirabaud - Sustainable Global Focus A cap. EUR	271.85	EUR	LU1203833295
Mirabaud - Sustainable Global Focus A cap. USD	190.53	USD	LU1008513852
Mirabaud - Sustainable Global Focus C cap. EUR	109.26	EUR	LU2104106609
Mirabaud - Sustainable Global Focus CH cap. EUR	134.23	EUR	LU2153606954
Mirabaud - Sustainable Global Focus D cap. GBP	233.08	GBP	LU1203833618
Mirabaud - Sustainable Global Focus DH dist. GBP	103.92	GBP	LU2278600908
Mirabaud - Sustainable Global Focus I cap. EUR	295.16	EUR	LU1203833881
Mirabaud - Sustainable Global Focus I cap. GBP	234.74	GBP	LU1203833964

Name	NAV	CCY	ISIN
Mirabaud - Sustainable Global Focus I cap. USD	229.85	USD	LU1203834004
Mirabaud - Sustainable Global Focus I dist. EUR	117.30	EUR	LU2022056076
Mirabaud - Sustainable Global Focus IP cap. EUR	127.03	EUR	LU1910136461
Mirabaud - Sustainable Global Focus N cap. CHF	137.15	CHF	LU1708483224
Mirabaud - Sustainable Global Focus N cap. EUR	162.42	EUR	LU1708483067
Mirabaud - Sustainable Global Focus N cap. USD	159.30	USD	LU1708482846
Mirabaud - Sustainable Global Focus N dist. USD	150.27	USD	LU1708482929
Mirabaud - Sustainable Global Focus P cap. USD	105.04	USD	LU2273116579

Disclaimer

This document contains information concerning collective investment schemes (hereinafter "funds") that are only available for distribution in the countries where these funds have been registered. This document is for the exclusive use of the individual to whom it has been given and may not be either copied or transferred to third parties. In addition, this document is not intended for any person who is a citizen or resident of any jurisdiction where the publication, distribution or use of the information contained herein would be subject to any restrictions or limitations. The contents of this document are for information purposes only and shall not be construed as an offer or a recommendation to subscribe fund unlist or shares, or invest in any other financial instrument. The information contained in this document has been drawn be some sources deemed reliable. However, the accuracy or completeness of the information contained in this document in this document has been drawn be sourced or completeness of the information contained in this document in this docum

Mirabaud - UK Equity High Alpha I cap. GBP



Asset Management

30 April 2021





Objective & Strategy

The Fund aims to outperform the FTSE All-Share Total Return Index by 4% per annum, cumulatively. It focuses on businesses with scale attributes, recurring revenues, free-cash generation, 'optionality' and undervalued assets. Risk is controlled via specific attention to de-rating risk and the risk of 'being early' is mitigated. Generally, this concentrated strategy focusses on medium-term time horizons (the years) and is often prepared to look-through near-term volatility for longer-term opportunity. The Fund focusses on companies with secular or structural thematic underpinnings, with decisions very much weighted to 'bottomup' due diligence and analysis.

Investment Manager

Jeremy Hewlett manages the Mirabaud - UK Equity High Alpha fund as well as specialist UK equity portfolios, and has experience in the portfolio management industry since 1985. Prior to joining Mirabaud in 2004, Mr Hewlett was CIO at Yamaichi Capital Management, Raphael Asset Management and then GHK Asset Management.

Monthly & Yearly Performances (%)

	Jan	Feb	Mar	Apr	May	Jun	Jul	Aug	Sep	Oct	Nov	Dec	Year
Fund 2021	-1.81	2.48	5.89	8.32									15.42
Benchmark	-0.81	1.99	3.98	4.29									9.70
Fund 2020	-0.44	-8.92	-20.73	17.16	6.02	-0.74	-1.77	4.05	-0.96	-3.27	16.49	5.87	7.03
Benchmark	-3.25	-8.89	-15.07	4.92	3.42	1.54	-3.58	2.42	-1.69	-3.82	12.74	3.86	-9.82
Fund 2019	9.54	4.40	0.84	4.55	-2.17	0.89	0.91	-9.29	3.48	1.00	5.68	4.25	25.44
Benchmark	4.18	2.29	2.67	2.68	-3.00	3.67	2.00	-3.57	2.95	-1.40	2.24	3.32	19.17
Fund 2018	-1.76	-3.52	-6.31	7.13	2.15	-1.47	-1.04	0.82	1.63	-7.72	-2.28	-5.45	-17.22
Benchmark	-1.93	-3.27	-1.82	6.43	2.79	-0.18	1.29	-2.76	0.70	-5.19	-1.64	-3.75	-9.47
Fund 2017										3.71	-1.40	3.98	6.32
Benchmark										1.86	-1.66	4.78	4.96

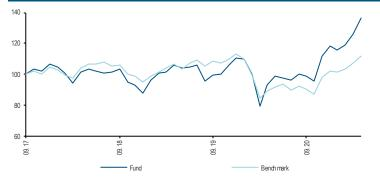
Classification

Asset type	Single Manager - Traditional
Region	United Kingdom
Style	High quality and growth companies

Fund Facts

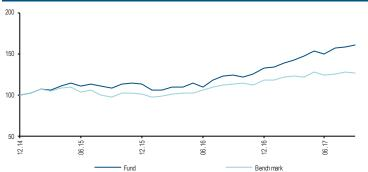
NAV	168.45525
Share Class Currency	GBP
Share Class Currency Hedged	No
Share Class Inception Date	29.09.2017
Registration	CH / UK / LU / NL
Quotation	Daily
Domicile	Luxembourg
ISIN / Bloomberg	LU0787972073 / MIRUKIC LX
Valoren / WKN	18644320 / -
Lipper ID	-
Target Clients	Institutionals
Subscription / Redemption	Daily / Daily
Subscription: Notice / Settlement	0 Business Day / 2 Business Days
Redemption: Notice / Settlement	0 Business Day / 4 Business Days
Mgmt. Fee	0.75%
Minimum Investment	1'000'000 EUR
Fund Size (in share class ccy)	33.90 million GBP
Fund Legal Type	SICAV
Legal Status	Open-ended
Dividends Distribution Policy	Capitalised
Benchmark	FTSE All-Share TR
TER 31.12.2020	1.01%

Comparative Performance (since inception)



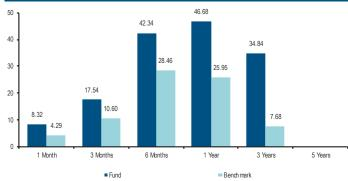
Statistics Fund **Benchmark** Last Month Return (%) 8.32 4 29 Last 3 Months Return (%) 17.54 10.60 YTD Return (%) 15.42 9.70 Return since inception (%) 36.38 12.02 Annualized Return (since inception) (%) 9.04 3.22 Annualized Volatility (since inception) (%)* 22.32 15.44 Tracking Error (since inception) (%)* 10.44 Sharpe Ratio (since inception)* 0.38 Information Ratio (since inception)* 0.56 Alpha (since inception) (%)3 5.58 1.32 Beta (since inception)3 Correlation (since inception)* 0.91 88.65 Active Share (%) *Based on monthly data

GIPS Composite Equities UK High Alpha



This GIPS Composite reflects the historical performance of the UK Equity High Alpha investment strategy as applied in a number of mandates managed by Mirabaud Asset Management. The performance of the GIPS Composite is not related to a specific product.

Cumulative Returns (%)

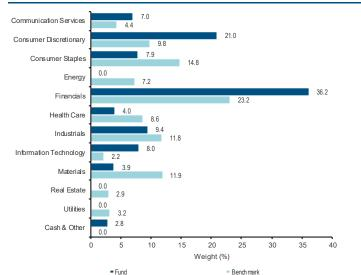


Risk Information

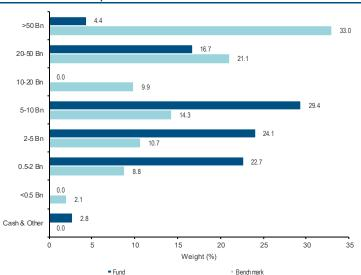
Investments in equities are subject to market risks which will not be hedged. The fund may invest in securities which are less liquid because buyers/sellers are not always in sufficient numbers to trade these securities readily or because they hold a large portion of their shares. The fund may invest beyond its primary universe which may result in additional risks. Investments in share-classes that are not denominated in the fund base currency are exposed to losses and gains caused by currency fluctuations. Cash placed in time deposits or money market funds are exposed to their issuer's default risk.

30 April 2021

Allocation - Sector



Allocation - Market Cap



Top Holdings (total 28 holdings)

Name	Weight (%)
St James's Place PLC	7.1
Intermediate Capital Group plc	6.9
Lloyds Banking Group plc	6.4
RELX PLC	5.6
Bellway PLC	5.5
Next PLC	4.9
Future PLC	4.4
Diageo plc	4.4
On The Beach Group PLC	4.3
Taylor Wimpey plc	3.9

Fund Information

Fund Inception Date	29.09.2017
Management Company	Mirabaud Asset Management (Europe) SA
Custodian	Pictet & Cie (Europe) SA
Auditor	Ernst & Young Luxembourg
Transfer Agent	FundPartner Solutions (Europe) SA
Administrator	FundPartner Solutions (Europe) SA

Representative (Switzerland): Mirabaud Asset Management (Suisse) SA
29, Boulevard Georges-Favon, 1204 Geneva, Switzerland
Paying Agent (Switzerland): Mirabaud & Cie SA
29, Boulevard Georges-Favon, 1204 Geneva, Switzerland
For additional information, please contact marketing@mirabaud-am.com.

Information per Share Class

Name	NAV	CCY	ISIN
Mirabaud - UK Equity High Alpha A cap. GBP	3.51	GBP	LU0787971695
Mirabaud - UK Equity High Alpha A dist. GBP	2.90	GBP	LU0787971851
Mirabaud - UK Equity High Alpha D cap. GBP	133.26	GBP	LU0972917305
Mirabaud - UK Equity High Alpha D dist. GBP	127.83	GBP	LU0972917487

Name	NAV	CCY	ISIN
Mirabaud - UK Equity High Alpha I cap. GBP	168.46	GBP	LU0787972073
Mirabaud - UK Equity High Alpha N cap. GBP	131.25	GBP	LU1708484115
Mirabaud - UK Equity High Alpha N dist. GBP	135.24	GBP	LU1708484388
Mirahaud - UK Equity High Alpha S3 cap. GBP	118 68	GRP	1111708483901

Disclaimer

Mirabaud - Global Strategic Bond Fund I cap. USD



Asset Management



30 April 2021

Objective & Strategy

The objective of the strategy is to deliver positive performance with lower volatility than our peers, across multiple cycles. Under a top down thematic approach, the fund actively manages credit risk and duration whilst exploiting relative value opportunities across different geographies, sectors and components of the fixed income universe. By being active, flexible and unconstrained, the team ensures that the focus is on implementing best ideas and extracting real value at any point in time. The fund also targets diversification of risk alongside capital preservation, liquidity and transparency.

Investment Manager

The Fund is managed by Andrew Lake, Head of Fixed Income who joined Mirabaud in January 2013 and Fatima Luis, Senior Portfolio Manager, who joined the firm in June 2013. Both Andrew and Fatima have managed similar strategies prior to joining Mirabaud. The London based team of fixed income specialists is further strengthened by Daniel Moreno, Alexander Lushnikov and Al Cattermole.

Monthly & Yearly Performances (%)

	Jan	Feb	Mar	Apr	May	Jun	Jul	Aug	Sep	Oct	Nov	Dec	Year
Fund 2021	-0.06	-0.11	0.16	0.73	-			_	-				0.72
Benchmark	0.02	0.01	0.02	0.02									0.07
Fund 2020	0.76	-0.18	-6.50	2.94	2.70	0.85	1.60	0.56	-0.42	0.12	2.37	1.04	5.64
Benchmark	0.15	0.13	0.10	0.09	0.03	0.03	0.02	0.02	0.02	0.02	0.02	0.02	0.66
Fund 2019	1.97	0.73	0.57	0.59	0.05	0.99	0.29	0.42	0.16	0.31	0.10	0.70	7.10
Benchmark	0.23	0.20	0.20	0.22	0.21	0.18	0.21	0.18	0.18	0.17	0.15	0.17	2.33
Fund 2018	-0.04	-0.84	-0.27	0.00	-0.55	-0.17	0.90	0.09	0.08	-0.82	-0.44	-0.27	-2.31
Benchmark	0.16	0.14	0.18	0.20	0.20	0.18	0.20	0.20	0.18	0.22	0.21	0.23	2.32
Fund 2017	0.92	0.76	0.05	0.91	0.76	0.18	0.70	0.20	0.28	0.25	-0.09	0.39	5.42
Benchmark	0.09	0.08	0.10	0.09	0.11	0.10	0.11	0.11	0.10	0.12	0.12	0.13	1.26
Fund 2016	-0.60	-0.41	2.79	1.48	0.16	0.32	1.35	0.87	-0.14	0.16	-1.04	1.06	6.11
Benchmark	0.05	0.05	0.05	0.05	0.06	0.05	0.05	0.07	0.07	0.07	0.07	0.08	0.74

Classification

Asset type	Single Manager - Traditional
Region	Global
Style	Global Fixed Income

Fund Facts

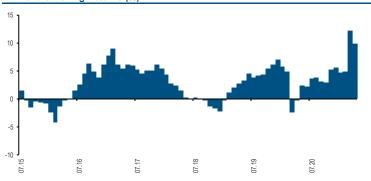
NAV	123.16
Share Class Currency	USD
Share Class Currency Hedged	No
Share Class Inception Date	10.07.2014
Registration	CH / DE / ES / FR / UK / IE / IT / LU / NL
Quotation	Daily
Domicile	Luxembourg
ISIN / Bloomberg	LU0963987275 / MIGSICU LX
Valoren / WKN	22128588 / A12EY9
Lipper ID	68232597
Target Clients	Institutionals
Subscription / Redemption	Daily / Daily
Subscription: Notice / Settlement	0 Business Day / 3 Business Days
Redemption: Notice / Settlement	0 Business Day / 4 Business Days
Mgmt. Fee	0.60%
Minimum Investment	1'000'000 EUR
Fund Size (in share class ccy)	670.07 million USD
Fund Legal Type	SICAV
Legal Status	Open-ended
Dividends Distribution Policy	Capitalised
Benchmark	LIBOR 3M USD
TER 31.12.2020	0.79%

Comparative Performance (since inception)

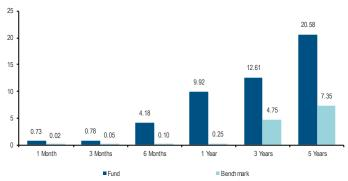


Statistics	Fund	Benchmark
Last Month Return (%)	0.73	0.02
Last 3 Months Return (%)	0.78	0.05
YTD Return (%)	0.72	0.07
Return since inception (%)	23.16	8.04
Annualized Return (since inception) (%)	3.11	1.14
Annualized Volatility (since inception) (%)*	2.48	0.07
Sharpe Ratio (since inception)*	0.79	
Duration	2.76	
YTM (%)	2.70	
Current Yield (%)	3.85	
*Based on daily data		

12 Months Rolling Returns (%)



Cumulative Returns (%)



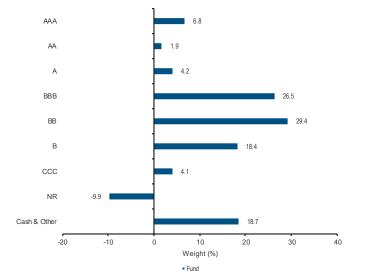
Risk Information

Investments in debt securities are subject to interest rate, credit and default risk. The fund may invest in emerging markets that may be more volatile and generate higher operational risks than equity markets of well established economies. The fund may invest in lower rated securities that are subject to higher credit risk and are more volatile than higher rated securities. The fund may invest in asset backed instruments that would lose their value if their underlying assets value was to diminish or if their issuer was to default and be unable to meet its contractual obligations. The fund may invest in securities that are less liquid because buyers/sellers are not always in sufficient numbers to trade these securities readily. Financial derivative instruments may be used as part of the investment process, which may increase the fund volatility and expose the fund to the risk of default of its counterparties. Currency forwards will be used to reduce the currency risk generated by investments in share-classes or instruments that are not denominated in the fund base currency. The effectiveness of that hedging process will be subject to counterparty and operational risk. Cash placed in time deposits or money market funds are exposed to their issuer default risk.

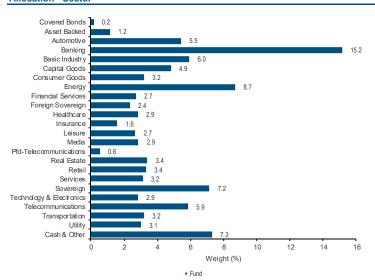


Asset Management 30 April 2021

Allocation - Bond Rating



Allocation - Sector



Top Holdings (total 400 holdings)

Name	Weight (%)
TSY INFL IX N/B 0.375% 2027-01	2.5
US TREASURY N/B 1.125% 2021-06	1.6
TSY INFL IX N/B 0.375% 2023-07	1.4
TSY INFL IX N/B 0.125% 2030-07	1.3
BELFIUS BANK SA/NV 3.625% PERP	1.1
BNP PARIBAS 5.125% PERP	1.0
KBC GROUP NV 4.25% PERP	1.0
AMAZON.COM INC 2.5% 2022-11	0.9
JPMORGAN CHASE & CO 3.2% 2023-01	0.8
DELL INT LLC / EMC CORP 6.02% 2026-06	0.8

Fund Information

Fund Inception Date	01.10.2013
Management Company	Mirabaud Asset Management (Europe) SA
Custodian	Pictet & Cie (Europe) SA
Auditor	Ernst & Young Luxembourg
Transfer Agent	FundPartner Solutions (Europe) SA
Administrator	FundPartner Solutions (Europe) SA

Representative (Switzerland): Mirabaud Asset Management (Suisse) SA
29, Boulevard Georges-Favon, 1204 Geneva, Switzerland
Paying Agent (Switzerland): Mirabaud & Cie SA
29, Boulevard Georges-Favon, 1204 Geneva, Switzerland
For additional information, please contact marketing@mirabaud-am.com.

Information per Share Class

Name	NAV	CCY	ISIN
Mirabaud - Global Strategic Bond Fund A cap. USD	124.56	USD	LU0963986202
Mirabaud - Global Strategic Bond Fund A dist. USD	102.87	USD	LU0963986384
Mirabaud - Global Strategic Bond Fund AH cap. CHF	107.35	CHF	LU0963986970
Mirabaud - Global Strategic Bond Fund AH cap. EUR	110.98	EUR	LU0963986467
Mirabaud - Global Strategic Bond Fund AH cap. GBP	117.71	GBP	LU0963986624
Mirabaud - Global Strategic Bond Fund AH dist. CHF	88.71	CHF	LU0963987192
Mirabaud - Global Strategic Bond Fund AH dist. EUR	91.76	EUR	LU0963986541
Mirabaud - Global Strategic Bond Fund DH cap. GBP	115.74	GBP	LU0972400609
Mirabaud - Global Strategic Bond Fund DH dist. GBP	101.22	GBP	LU0972400948
Mirabaud - Global Strategic Bond Fund E dist. USD	100.74	USD	LU1261362690

Name	NAV	CCY	ISIN
Mirabaud - Global Strategic Bond Fund I cap. USD	123.16	USD	LU0963987275
Mirabaud - Global Strategic Bond Fund IH cap. CHF	112.88	CHF	LU0963987861
Mirabaud - Global Strategic Bond Fund IH cap. EUR	110.73	EUR	LU0963987432
Mirabaud - Global Strategic Bond Fund IH dist. EUR	100.16	EUR	LU0963987515
Mirabaud - Global Strategic Bond Fund N cap. USD	110.91	USD	LU1708486672
Mirabaud - Global Strategic Bond Fund N dist. USD	100.90	USD	LU1708486755
Mirabaud - Global Strategic Bond Fund NH cap. CHF	102.60	CHF	LU1708487050
Mirabaud - Global Strategic Bond Fund NH cap. EUR	103.09	EUR	LU1708486839
Mirabaud - Global Strategic Bond Fund NH dist. CHF	94.90	CHF	LU1708487134
Mirabaud - Global Strategic Bond Fund NH dist. EUR	93.73	EUR	LU1708486912

Disclaimer

Mirabaud - Global High Yield Bonds I cap. USD



Asset Management 30 April 2021

Objective & Strategy

The objective of the strategy is to maximise returns and deliver long-term capital appreciation across multiple business cycles. Under a top down and bottom up approach, the fund seeks to actively manage credit risk and duration whilst exploiting relative value opportunities across different Global High Yield markets, sectors and credits. By being active, flexible and unconstrained, the team ensures the focus is on implementing our best ideas and extracting real value at any point in time. The fund also targets diversification of risk with lower volatility, capital preservation, liquidity and transparency.

Investment Manager

Andrew Lake joined Mirabaud as Head of High Yield in January 2013. Prior to this he was Head of High Yield Portfolio Management at Aviva Investors. Mr Lake has been involved in the high yield market since 1998 during which time he has managed funds at Merrill Lynch Investment Managers where he was responsible for high yield in London and F&C Investments where he co-managed the institutional high yield product. Mr Lake has a history degree from the University of York, an M.B.A from the Booth School of Business at the University of Chicago and is a qualified barrister.

Monthly & Yearly Performances (%)

	Jan	Feb	Mar	Apr	May	Jun	Jul	Aug	Sep	Oct	Nov	Dec	Year
Fund 2021	0.26	0.48	0.27	1.04									2.07
Benchmark	0.19	0.41	0.11	1.05									1.77
Fund 2020	0.14	-1.81	-11.69	4.72	4.98	0.88	3.31	1.26	-0.99	0.25	4.17	1.99	6.24
Benchmark	0.39	-1.39	-12.66	4.55	4.46	1.73	3.80	1.31	-1.00	0.42	4.18	1.89	6.61
Fund 2019	3.52	1.20	0.58	1.10	-0.56	1.44	0.35	-0.53	0.69	0.33	0.42	1.75	10.72
Benchmark	4.02	1.69	1.03	1.36	-0.98	2.45	0.75	0.05	0.50	0.54	0.50	1.83	14.54
Fund 2018	0.26	-1.01	-0.66	-0.02	-0.89	0.06	1.40	0.29	0.30	-1.70	-1.23	-0.86	-4.04
Benchmark	0.67	-0.82	-0.44	0.43	-0.50	-0.06	1.42	-0.02	0.84	-1.23	-0.95	-1.19	-1.89
Fund 2017	1.65	0.90	-0.02	1.24	1.06	-0.03	1.12	-0.15	0.77	0.53	-0.43	0.43	7.27
Benchmark	1.43	1.51	-0.08	1.18	0.79	0.09	1.09	0.30	0.83	0.62	-0.30	0.26	7.99
Fund 2016	-1.18	-0.74	3.43	1.92	0.53	-0.22	2.01	1.59	0.04	0.56	-0.62	1.88	9.51
Benchmark	-1.45	0.38	4.36	3.44	0.59	1.10	2.47	2.12	0.55	0.42	-0.60	1.89	16.22

Classification

Asset type	Single Manager - Traditional
Region	Global
Style	Global Fixed Income

Fund Facts

NAV	145.13
Share Class Currency	USD
Share Class Currency Hedged	No
Share Class Inception Date	10.04.2013
Registration	CH / DE / ES / FR / UK / IE / IT / LU / NL
Quotation	Daily
Domicile	Luxembourg
ISIN / Bloomberg	LU0862028247 / MIGUSCI LX
Valoren / WKN	20080978 / A1KC3F
Lipper ID	68193478
Target Clients	Institutionals
Subscription / Redemption	Daily / Daily
Subscription: Notice / Settlement	0 Business Day / 3 Business Days
Redemption: Notice / Settlement	0 Business Day / 4 Business Days
Mgmt. Fee	0.60%
Minimum Investment	1'000'000 EUR
Fund Size (in share class ccy)	270.91 million USD
Fund Legal Type	SICAV
Legal Status	Open-ended
Dividends Distribution Policy	Capitalised
Benchmark	ICE BAML Global HY Index USD Hedged
TER 31.12.2020	0.79%

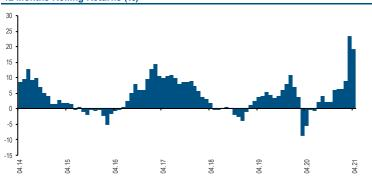
Comparative Performance (since inception)



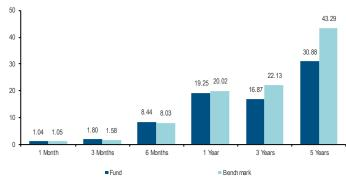
stics

Statistics	Fund	Benchmark
Last Month Return (%)	1.04	1.05
Last 3 Months Return (%)	1.80	1.58
YTD Return (%)	2.07	1.77
Return since inception (%)	44.99	59.44
Annualized Return (since inception) (%)	4.72	5.96
Annualized Volatility (since inception) (%)*	4.27	4.60
Tracking Error (since inception) (%)*	1.68	
Sharpe Ratio (since inception)*	0.87	
Information Ratio (since inception)*	-0.74	
Alpha (since inception) (%)*	0.35	
Beta (since inception)*	0.85	
Correlation (since inception)*	0.93	
Active Share (%)	68.84	
Duration	2.73	
YTM (%)	4.64	
Current Yield (%)	5.36	
*Based on daily data		

12 Months Rolling Returns (%)



Cumulative Returns (%)



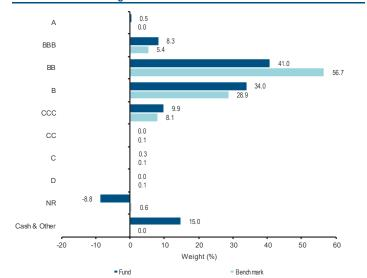
Risk Information

Investments in debt securities are subject to interest rate, credit and default risk. The fund may invest in emerging markets that may be more volatile and generate higher operational risks than equity markets of well established economies. The fund may invest in lower rated securities that are subject to higher credit risk and are more volatile than higher rated securities. The fund may invest in asset backed instruments that would lose their value if their underlying assets value was to diminish or if their issuer was to default and be unable to meet its contractual obligations. The fund may invest in securities that are less liquid because buyers/sellers are not always in sufficient numbers to trade these securities readily. Financial derivative instruments may be used as part of the investment process, which may increase the fund volatility and expose the fund to the risk of default of its counterparties. Currency forwards will be used to reduce the currency risk generated by investments in share-classes or instruments that are not denominated in the fund base currency. The effectiveness of that hedging process will be subject to counterparty and operational risk. Cash placed in time deposits or money market funds are exposed to their issuer default risk.

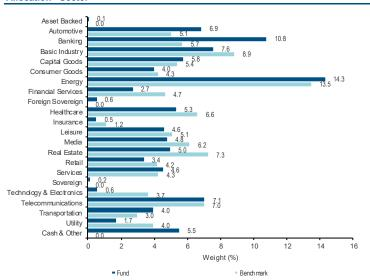


30 April 2021

Allocation - Bond Rating



Allocation - Sector



Top Holdings (total 319 holdings)

Name	Weight (%)
LLOYDS BANKING GROUP PLC 7.5% PERP	1.2
CREDIT AGRICOLE SA 7.5% PERP	1.2
PETROLEOS MEXICANOS 5.95% 2031-01	1.1
AMER AIRLINE 16-3 B PTT 3.75% 2025-10	1.0
BELFIUS BANK SA/NV 3.625% PERP	1.0
TELECOM ITALIA SPA 5.303% 2024-05	0.9
CCO HLDGS LLC/CAP CORP 5% 2028-02	0.9
MAXIM CRANE WORKS LLC 10.125% 2024-08	0.9
KBC GROUP NV 4.25% PERP	0.8
HSBC HOLDINGS PLC 6% PERP	0.8

Fund Information

Fund Inception Date	01.02.2013
Management Company	Mirabaud Asset Management (Europe) SA
Custodian	Pictet & Cie (Europe) SA
Auditor	Ernst & Young Luxembourg
Transfer Agent	FundPartner Solutions (Europe) SA
Administrator	FundPartner Solutions (Europe) SA

Representative (Switzerland): Mirabaud Asset Management (Suisse) SA
29, Boulevard Georges-Favon, 1204 Geneva, Switzerland
Paying Agent (Switzerland): Mirabaud & Cie SA
29, Boulevard Georges-Favon, 1204 Geneva, Switzerland
For additional information, please contact marketing@mirabaud-am.com.

Information per Share Class

Name	NAV	CCY	ISIN
Mirabaud - Global High Yield Bonds A cap. USD	139.46	USD	LU0862027272
Mirabaud - Global High Yield Bonds A dist. USD	95.88	USD	LU0862027355
Mirabaud - Global High Yield Bonds AH cap. CHF	119.65	CHF	LU0862028080
Mirabaud - Global High Yield Bonds AH cap. EUR	123.70	EUR	LU0862027439
Mirabaud - Global High Yield Bonds AH cap. GBP	131.07	GBP	LU0862027868
Mirabaud - Global High Yield Bonds AH dist. CHF	82.49	CHF	LU0862027603
Mirabaud - Global High Yield Bonds AH dist. EUR	86.79	EUR	LU0862027512
Mirabaud - Global High Yield Bonds AH dist. GBP	90.96	GBP	LU0862027785
Mirabaud - Global High Yield Bonds D dist. USD	99.03	USD	LU1590084874
Mirabaud - Global High Yield Bonds DH cap. GBP	127.24	GBP	LU0972917131

Name	NAV	CCY	ISIN
Mirabaud - Global High Yield Bonds DH dist. GBP	88.15	GBP	LU0972917214
Mirabaud - Global High Yield Bonds E dist. USD	89.89	USD	LU1261365107
Mirabaud - Global High Yield Bonds I cap. USD	145.13	USD	LU0862028247
Mirabaud - Global High Yield Bonds I dist. USD	90.57	USD	LU0862028593
Mirabaud - Global High Yield Bonds IH cap. CHF	100.60	CHF	LU0862029724
Mirabaud - Global High Yield Bonds IH cap. EUR	118.08	EUR	LU0862028759
Mirabaud - Global High Yield Bonds IH dist. CHF	83.02	CHF	LU0862029567
Mirabaud - Global High Yield Bonds N cap. USD	115.37	USD	LU1708488611
Mirabaud - Global High Yield Bonds N dist. USD	98.89	USD	LU1708488702
Mirabaud - Global High Yield Bonds NH cap. CHF	105.90	CHF	LU1708489262

Disclaimer

This document contains information concerning collective investment schemes (hereinafter "funds") that are only available for distribution in the countries where these funds have been registered. This document is for the exclusive use of the individual to whom it has been given and may not be either copied or transferred to third parties. In addition, this document is not intended for any person who is a citizen or resident of any jurisdiction where the publication, distribution or use of the information contained herein would be subject to any restrictions or limitations. The contents of this document are for information purposes only and shall not be construed as an offer or a recommendation to subscribe fund units or shares, or to invest in any other financial instrument. The information contained in this document cannot be guaranteed, and some figures are only estimates. Past performance is not indicative or a guarantee of future returns. Performance figures are calculated on a NAV basis, taking into account dividends, if any, but not subscription and redemption fees that might be levied. Fund values can rise as well as fall, and investor losses may equal or exceed original investment. Before investing in any fund mentioned in this document, the investor should consult the latest versions of the legal documents pertaining to such funds and in particular the prospectus, which describes the risks related to the funds. Moreover every investor is recommended to seek legal and fiscal advice before taking any investment decision. The Prospectus, the Articles of Association as well as the Annual and Semi-Annual Reports of the Fund may be obtained free of charge with the Representative Agent in Switzerland - Mirabaud Asset Management (Switzerland) Ltd, 29, boulevard Georges-Favon, 1204 Geneva.

Source for all data and charts (if not indicated otherwise): Mirabaud Asset Management. Source for ratings (if displayed): Citywire, Morningstar and Lipper (as at the end of the previous month). The ratings displayed may refer to another share class of the fund

* Source Merrill Lynch, Pierce, Fenner & Smith Incorporated ("BofAML"), used with permission. BofAML PERMITS USE OF THE BofAML INDICES AND RELATED DATA ON AN "AS IS" BASIS, MAKES NO WARRANTIES REGARDING SAME, DOES NOT GUARANTEE THE SUITABILITY, QUALITY, ACCURACY, TIMELINESS, AND/OR COMPLETENESS OF THE BofAML INDICES OR ANY DATA INCLUDED IN, RELATED TO, OR DERIVED THEREFROM, ASSUMES NO LIABILITY IN CONNECTION WITH THE USE OF THE FOREGOING, AND DOES NOT SPONSOR, ENDORSE, OR RECOMMEND MIRABAUD ASSET MANAGEMENT, OR ANY OF ITS PRODUCTS OR SERVICES.

The index data referenced herein is the property of Merrill Lynch, Pierce, Fenner & Smith Incorporated ("BofAML") and/or its licensors and has been licensed for use by Mirabaud Asset Management. BofAML and its licensors accept no liability in connection with this use. See prospectus for a full copy of the Disclaimer.

Mirabaud - Global Short Duration I cap. USD



Asset Management

30 April 2021



Objective & Strategy

The Fund aims to provide a return of capital growth and income by seeking out the best investment opportunities within the US short term fixed income universe. Mirabaud - Global Short Duration was previously known as Mirabaud - US Short Term Credit Fund. The name change was effective as of 24/07/2020. As at 17/08/2020, the fund strategy changed its investment universe from US short term to global short term fixed income.

Investment Manager

Andrew Lake joined Mirabaud as Head of High Yield in January 2013. Prior to this he was Head of High Yield Portfolio Management at Aviva Investors. Mr Lake has been involved in the high yield market since 1998 during which time he has managed funds at Merrill Lynch Investment Managers where he was responsible for high yield in London and F&C Investments where he co-managed the institutional high yield product. Mr Lake has a history degree from the University of York, an M.B.A from the Booth School of Business at the University of Chicago and is a qualified barrister.

Monthly & Yearly Performances (%)

	Jan	Feb	Mar	Apr	May	Jun	Jul	Aug	Sep	Oct	Nov	Dec	Year
Fund 2021	0.14	-0.02	0.17	0.28									0.57
Benchmark	0.02	0.01	0.02	0.02									0.07
Fund 2020	0.21	-0.15	-3.29	1.91	1.47	0.50	1.01	0.24	0.04	0.10	0.61	0.33	2.91
Benchmark	0.15	0.13	0.10	0.09	0.03	0.03	0.02	0.02	0.02	0.02	0.02	0.02	0.66
Fund 2019	0.86	0.38	0.43	0.29	0.25	0.44	0.18	0.34	0.19	0.22	0.14	0.28	4.06
Benchmark	0.23	0.20	0.20	0.22	0.21	0.18	0.21	0.18	0.18	0.17	0.15	0.17	2.33
Fund 2018	-0.18	-0.27	-0.15	0.31	0.13	0.03	0.55	0.30	0.26	-0.22	-0.11	-0.17	0.48
Benchmark	0.16	0.14	0.18	0.20	0.20	0.18	0.20	0.20	0.18	0.22	0.21	0.23	2.32
Fund 2017	0.45	0.35	-0.01	0.34	0.44	-0.04	0.30	0.13	0.10	0.17	-0.23	0.16	2.19
Benchmark	0.09	0.08	0.10	0.09	0.11	0.10	0.11	0.11	0.10	0.12	0.12	0.13	1.26
Fund 2016		0.24	1.30	0.52	-0.11	0.74	0.71	0.11	0.17	0.01	-0.60	0.51	3.65
Benchmark		0.04	0.05	0.05	0.06	0.05	0.05	0.07	0.07	0.07	0.07	0.08	0.68

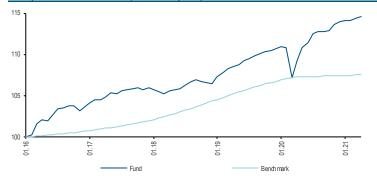
Classification

Asset type	Single Manager - Traditional
Region	Global
Style	Fixed Income

Fund Facts

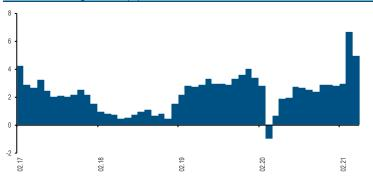
NAV	114.62
Share Class Currency	USD
Share Class Currency Hedged	No
Share Class Inception Date	04.02.2016
Registration	CH / ES / FR / UK / IE / IT / LU / NL
Quotation	Daily
Domicile	Luxembourg
ISIN / Bloomberg	LU1308309357 / MIUSICU LX
Valoren / WKN	30037694 / -
Lipper ID	-
Target Clients	Institutionals
Subscription / Redemption	Daily / Daily
Subscription: Notice / Settlement	0 Business Day / 3 Business Days
Redemption: Notice / Settlement	0 Business Day / 4 Business Days
Mgmt. Fee	0.40%
Minimum Investment	1'000'000 EUR
Fund Size (in share class ccy)	140.88 million USD
Fund Legal Type	SICAV
Legal Status	Open-ended
Dividends Distribution Policy	Capitalised
Benchmark	LIBOR 3M USD
TER 31.12.2020	0.59%

Comparative Performance (since inception)

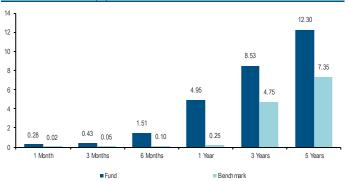


Statistics	Fund	Benchmark
Last Month Return (%)	0.28	0.02
Last 3 Months Return (%)	0.43	0.05
YTD Return (%)	0.57	0.07
Return since inception (%)	14.62	7.51
Annualized Return (since inception) (%)	2.64	1.39
Annualized Volatility (since inception) (%)*	1.63	0.08
Sharpe Ratio (since inception)*	0.76	
Duration	1.32	
YTM (%)	1.61	
Current Yield (%)	3.99	
*Based on daily data		

12 Months Rolling Returns (%)



Cumulative Returns (%)

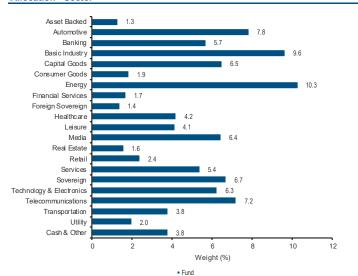


Risk Information

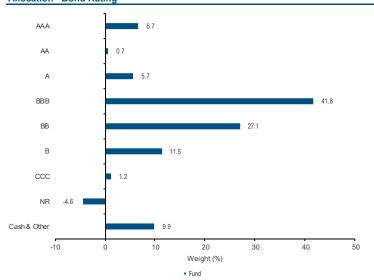
Investments in debt securities are subject to interest rate, credit and default risk. The fund may invest in emerging markets that may be more volatile and generate higher operational risks than equity markets of well established economies. The fund may invest in lower rated securities that are subject to higher credit risk and are more volatile than higher rated securities. The fund may invest in asset backed instruments that would lose their value if their underlying assets value was to diminish or if their issuer was to default and be unable to meet its contractual obligations. The fund may invest in securities that are less liquid because buyers/sellers are not always in sufficient numbers to trade these securities readily. Financial derivative instruments may be used as part of the investment process, which may increase the fund volatility and expose the fund to the risk of default of its counterparties. Currency forwards will be used to reduce the currency risk generated by investments in share-classes or instruments that are not denominated in the fund base currency. The effectiveness of that hedging process will be subject to counterparty and operational risk. Cash placed in time deposits or money market funds are exposed to their issuer default risk.

30 April 2021

Allocation - Sector



Allocation - Bond Rating



Top Holdings (total 240 holdings)

Name	Weight (%)
US TREASURY N/B 2.125% 2021-12	2.3
ASHTEAD CAPITAL INC 4.125% 2025-08	1.5
US TREASURY N/B 2.125% 2021-05	1.4
MGM RESORTS INTL 7.75% 2022-03	1.3
TSY INFL IX N/B 0.125% 2025-04	1.1
SERVICE CORP INTL 8% 2021-11	1.1
BOEING CO 1.433% 2024-02	1.0
KINROSS GOLD CORP 5.95% 2024-03	1.0
AMERICAN AIRLINES 2013-2 4.95% 2023-01	0.9
ERICSSON LM 4.125% 2022-05	0.9

Fund Information

Fund Inception Date	21.10.2015
Management Company	Mirabaud Asset Management (Europe) SA
Custodian	Pictet & Cie (Europe) SA
Auditor	Ernst & Young Luxembourg
Transfer Agent	FundPartner Solutions (Europe) SA
Administrator	FundPartner Solutions (Europe) SA

Representative (Switzerland): Mirabaud Asset Management (Suisse) SA
29, Boulevard Georges-Favon, 1204 Geneva, Switzerland
Paying Agent (Switzerland): Mirabaud & Cie SA
29, Boulevard Georges-Favon, 1204 Geneva, Switzerland
For additional information, please contact marketing@mirabaud-am.com.

Information per Share Class

Name	NAV	CCY	ISIN
Mirabaud - Global Short Duration A cap. USD	111.10	USD	LU1308307815
Mirabaud - Global Short Duration A dist. USD			LU1308308037
Mirabaud - Global Short Duration AH cap. CHF	97.46	CHF	LU1308308623
Mirabaud - Global Short Duration AH cap. EUR	99.84	EUR	LU1308308110
Mirabaud - Global Short Duration AH dist. CHF	84.18	CHF	LU1308308896
Mirabaud - Global Short Duration D dist. USD	95.79	USD	LU1590085095
Mirabaud - Global Short Duration DH dist. GBP	89.95	GBP	LU1308309274
Mirabaud - Global Short Duration I cap. USD	114.62	USD	LU1308309357

Name	NAV	CCY	ISIN
Mirabaud - Global Short Duration I dist. USD	95.70	USD	LU1308309431
Mirabaud - Global Short Duration IH cap. CHF	101.17	CHF	LU1308309944
Mirabaud - Global Short Duration IH cap. EUR	102.50	EUR	LU1308309514
Mirabaud - Global Short Duration N cap. USD	106.96	USD	LU1708487217
Mirabaud - Global Short Duration N dist. USD	98.75	USD	LU1708487308
Mirabaud - Global Short Duration NH cap. CHF	101.20	CHF	LU1708487647
Mirabaud - Global Short Duration NH cap. EUR	100.81	EUR	LU1708487480
Mirahaud - Global Short Duration NH dist. FUR	92 88	FUR	1111708487563

Disclaimer

Mirabaud - Global Emerging Market Bond Fund I cap. USD



Asset Management

30 April 2021





Objective & Strategy

The fund targets attractive risk adjusted returns across the business cycle by adopting an unconstrained approach to investing in global emerging market sovereign and corporate debt in both hard and local currencies.

Investment Manager

Daniel Moreno, lead portfolio manager of the Fund since its launch in October 2017, started his career at Dresdner Kleinwort Benson in Frankfurt as a fixed income and currency strategist, before moving to Deutsche Bank in 2000 as a portfolio manager. He has held senior portfolio manager positions at Union Investment in Germany as well as Global Evolution and Sydbank in Denmark. Prior to joining Mirabaud Asset Management, Daniel was Head of Emerging Market Debt at Rubrics Asset Management.

Monthly & Yearly Performances (%)

	Jan	Feb	Mar	Apr	May	Jun	Jul	Aug	Sep	Oct	Nov	Dec	Year
Fund 2021	-0.93	-1.76	-2.30	2.04									-2.97
Benchmark	-0.82	-2.00	-1.94	1.83									-2.94
Fund 2020	0.55	-1.81	-17.21	1.57	7.57	3.95	3.74	1.23	-1.73	0.40	4.49	2.92	3.46
Benchmark	0.47	-1.72	-11.11	2.87	4.96	1.72	3.02	0.19	-1.59	0.27	4.37	2.58	5.11
Fund 2019	4.12	0.62	-0.50	0.22	0.50	3.82	2.12	-3.99	1.71	1.22	-0.42	3.05	12.92
Benchmark	4.52	-0.15	0.44	-0.06	0.47	3.88	1.11	-1.13	0.24	1.49	-0.79	2.74	13.35
Fund 2018	1.36	-0.64	0.17	-1.77	-2.53	-1.77	2.18	-4.42	2.19	-0.43	0.37	0.69	-4.70
Benchmark	1.92	-1.53	0.82	-2.10	-2.66	-1.89	1.85	-3.56	1.78	-1.94	1.43	1.45	-4.57
Fund 2017										0.00	0.23	0.63	0.86
Benchmark										-0.04	0.60	1.18	1.75

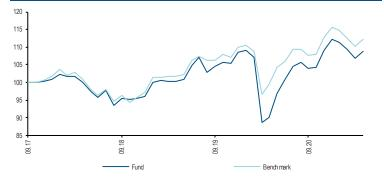
Classification

Asset type	Single Manager - Traditional
Region	Emerging Markets
Style	Fixed Income Emerging

Fund Facts

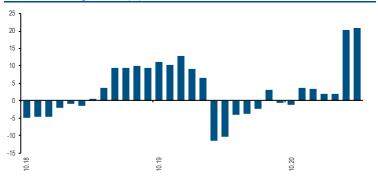
NAV	108.97
Share Class Currency	USD
Share Class Currency Hedged	No
Share Class Inception Date	30.10.2017
Registration	CH/DE/ES/FR/IE/IT/LU/NL/SE/DK/FI/NO
Quotation	Daily
Domicile	Luxembourg
ISIN / Bloomberg	LU1705560032 / MGEMICU LX
Valoren / WKN	38555719 / A2H6XL
Lipper ID	-
Target Clients	Institutionals
Subscription / Redemption	Daily / Daily
Subscription: Notice / Settlement	0 Business Day / 2 Business Days
Redemption: Notice / Settlement	0 Calendar Day / 3 Business Days
Mgmt. Fee	0.60%
	0.00 /0
Minimum Investment	1'000'000 EUR
Minimum Investment	1'000'000 EUR
Minimum Investment Fund Size (in share class ccy)	1'000'000 EUR 238.35 million USD
Minimum Investment Fund Size (in share class ccy) Fund Legal Type	1'000'000 EUR 238.35 million USD SICAV
Minimum Investment Fund Size (in share class ccy) Fund Legal Type Legal Status	1'000'000 EUR 238.35 million USD SICAV Open-ended

Comparative Performance (since inception)

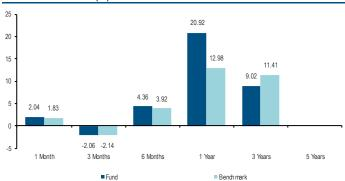


Statistics	Fund	Benchmark
Last Month Return (%)	2.04	1.83
Last 3 Months Return (%)	-2.06	-2.14
YTD Return (%)	-2.97	-2.94
Return since inception (%)	8.97	12.29
Annualized Return (since inception) (%)	2.49	3.37
Annualized Volatility (since inception) (%)*	6.42	7.00
Tracking Error (since inception) (%)*	3.68	
Sharpe Ratio (since inception)*	0.14	
Information Ratio (since inception)*	-0.24	
Alpha (since inception) (%)*	0.59	
Beta (since inception)*	0.78	
Correlation (since inception)*	0.86	
Active Share (%)	74.84	
Duration	6.59	
YTM (%)	5.63	
Current Yield (%)	5.62	
*Based on daily data		

12 Months Rolling Returns (%)



Cumulative Returns (%)



Risk Information

Investments in debt securities are subject to interest rate, credit and default risk. The fund will primarily invest in emerging markets that may be more volatile and generate higher operational risks than equity markets of well established economies. The fund may invest in lower rated securities that are subject to higher credit risk and are more volatile than higher rated securities. The fund may invest in asset backed instruments that would lose their value if their underlying assets value was to diminish or if their issuer was to default and be unable to meet its contractual obligations. The fund may invest in securities that are less liquid because buyers/sellers are not always in sufficient numbers to trade these securities readily. Financial derivative instruments may be used as part of the investment process, which may increase the fund volatility and expose the fund to the risk of default of its counterparties. Currency forwards will be used to reduce the currency risk generated by investments in share-classes or instruments that are not denominated in the fund base currency. The effectiveness of that hedging process will be subject to counterparty and operational risk. Cash placed in time deposits or money market funds are exposed to their issuer default risk.

Mirabaud - Global Emerging Market Bond Fund I cap. USD

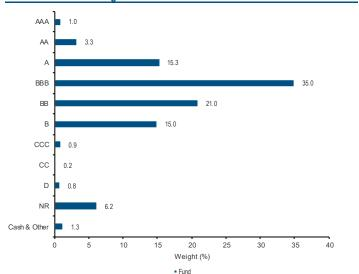


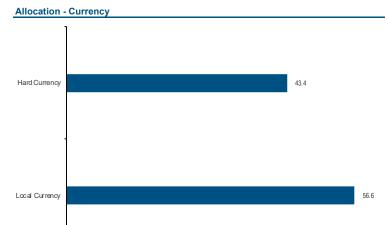
40

50

30 April 2021

Allocation - Bond Rating





Top Holdings (total 478 holdings)

Name	Weight (%)
REPUBLIC OF SOUTH AFRICA 10.5% 2026-12	1.0
BOGOTA DISTRIO CAPITAL 9.75% 2028-07	1.0
REPUBLIC OF SOUTH AFRICA 8.75% 2048-02	0.9
INDONESIA GOVERNMENT 6.5% 2025-06	0.8
AL AHLI BANK 4% PERP	0.8
MALAYSIA GOVERNMENT 3.733% 2028-06	0.8
INDONESIA GOVERNMENT 8.25% 2029-05	0.8
TELEFONICA DEL PERU S.A. 7.375% 2027-04	0.8
INDONESIA GOVERNMENT 6.125% 2028-05	0.7
INDONESIA GOVERNMENT 8.375% 2026-09	0.7

Fund Information

10

20

Fund Inception Date	30.10.2017
Management Company	Mirabaud Asset Management (Europe) SA
Custodian	Pictet & Cie (Europe) SA
Auditor	Ernst & Young Luxembourg
Transfer Agent	FundPartner Solutions (Europe) SA
Administrator	FundPartner Solutions (Europe) SA

Weight (%)

Fund

Representative (Switzerland): Mirabaud Asset Management (Suisse) SA
29, Boulevard Georges-Favon, 1204 Geneva, Switzerland
Paying Agent (Switzerland): Mirabaud & Cie SA
29, Boulevard Georges-Favon, 1204 Geneva, Switzerland
For additional information, please contact marketing@mirabaud-am.com.

Information per Share Class

Name	NAV	CCY	ISIN
Mirabaud - Global Emerging Market Bond Fund A cap. USD	106.41	USD	LU1705557913
Mirabaud - Global Emerging Market Bond Fund A dist. USD	87.37	USD	LU1705558051
Mirabaud - Global Emerging Market Bond Fund AH cap. CHF	96.82	CHF	LU1705558564
Mirabaud - Global Emerging Market Bond Fund AH cap. EUR	97.91	EUR	LU1705558135
Mirabaud - Global Emerging Market Bond Fund AH cap. GBP	101.10	GBP	LU1705558309
Mirabaud - Global Emerging Market Bond Fund AH dist. CHF	79.44	CHF	LU1705558648
Mirabaud - Global Emerging Market Bond Fund AH dist. EUR	80.33	EUR	LU1705558218
Mirabaud - Global Emerging Market Bond Fund D cap. USD	108.89	USD	LU1705558721
Mirabaud - Global Emerging Market Bond Fund DH cap. GBP	103.46	GBP	LU1705559372
Mirabaud - Global Emerging Market Bond Fund DH dist. GBP	82.97	GBP	LU1705559455

	001	ISIN
108.97	USD	LU1705560032
94.77	USD	LU1705560115
99.14	CHF	LU1705560628
100.25	EUR	LU1705560206
108.66	USD	LU1708489429
87.39	USD	LU1708489692
98.72	CHF	LU1708489932
99.96	EUR	LU1708489775
79.44	CHF	LU1708490195
80.33	EUR	LU1708489858
	108.97 94.77 99.14 100.25 108.66 87.39 98.72 99.96 79.44	94.77 USD 99.14 CHF 100.25 EUR 108.66 USD 87.39 USD 98.72 CHF 99.96 EUR 79.44 CHF

Disclaimer

This document contains information concerning collective investment schemes (hereinafter "funds") that are only available for distribution in the countries where these funds have been registered. This document is for the exclusive use of the individual to whom it has been given and may not be either copied or transferred to third parties. In addition, this document is not intended for any person who is a citizen or resident of any jurisdiction where the publication, distribution or use of the information contained herein would be subject to any restrictions or limitations. The contents of this document are for information purposes only and shall not be construed as an offer or a recommendation to subscribe fund unlist or shares, or invest in any other financial instrument. The information contained in this document has been drawn be some sources deemed reliable. However, the accuracy or completeness of the information contained in this document in this document has been drawn be sourced or completeness of the information contained in this document in this docum

Mirabaud - Convertible Bonds Europe I cap. EUR



Asset Management 30 April 2021

Objective & Strategy

The objective of the fund is to seek, through a selection of values (European convertible bonds), a medium and long term performance at least equal to that of the benchmark. The achievement of this objective is based, on one hand, on our analysis of market shares and on the other hand, on our quantitative and qualitative credit corporate expertise. We pay particular attention to mid-caps, which represent more than half of the world of convertible bonds. We would like to remind you that convertible bonds are hybrid instruments between fixed income and equity and that the main risks of this fund are: risk of capital loss, equity risk, interest rate risk, credit risk, currency risk and risk of under-performance against the benchmark. These risks are described in detail in the full prospectus. Prior to 1st of July 2015, the benchmark was Exane Europe Convertible Bond Index.

Investment Manager

Renaud Martin works as Portfolio Manager/Analyst in the Convertible Bonds research/portfolio management team. Mr. Martin was Head of Convertibles at Crédit Agricole between 2004 and 2011, where he managed proprietary convertibles portfolios, and prior to that at LFP where he managed the LFP Capital Arbitrage Fund. Mr. Martin has more than 20 years experience in the convertible bonds and equity derivative industry. Nicolas Crémieux is Portfolio Manager/analyst in the convertible bonds team. Prior to joining Mirabaud in 2013, Mr. Crémieux was Head of convertible bonds at Dexia AM.

Monthly & Yearly Performances (%)

	la.	Fab.	Man	A	Marr	l	11	A	C	0-4	Marr	Daa	V
	Jan	Feb	Mar	Apr	May	Jun	Jul	Aug	Sep	Oct	Nov	Dec	Year
Fund 2021	-0.79	0.72	0.96	0.85									1.74
Benchmark	-1.14	0.03	0.31	1.27									0.46
Fund 2020	0.54	-1.69	-8.36	4.42	1.07	1.59	-0.11	2.16	0.05	-0.43	6.07	2.28	7.12
Benchmark	0.77	-1.10	-7.94	4.72	1.86	0.60	1.32	2.25	-0.10	-0.95	5.09	1.92	8.11
Fund 2019	2.42	1.55	1.24	1.80	-1.23	1.53	0.89	-0.08	0.30	-0.52	1.15	0.01	9.37
Benchmark	1.77	0.91	0.26	1.45	-1.30	1.57	0.04	-0.14	0.38	-0.54	1.25	0.27	6.04
Fund 2018	0.79	-0.79	-2.00	1.83	-1.01	-0.51	-0.22	-0.43	-0.27	-2.46	-1.40	-2.34	-8.57
Benchmark	1.32	-1.26	-1.16	1.31	-0.77	-0.38	0.41	-0.17	-0.14	-2.15	-1.02	-1.55	-5.48
Fund 2017	-0.57	1.54	0.42	1.87	1.27	-1.43	0.15	-0.81	1.17	1.24	-1.26	-1.51	2.02
Benchmark	-0.52	1.19	0.41	1.95	1.05	-1.74	0.17	-0.95	0.78	1.39	-0.76	-2.88	-0.03
Fund 2016	-4.29	-1.24	1.99	0.28	0.57	-2.64	2.23	0.59	0.39	-0.27	-0.74	2.39	-0.95
Benchmark	-4.05	-1.25	2.58	-0.13	0.40	-1.98	1.77	0.78	-0.26	0.12	-1.20	2.29	-1.12

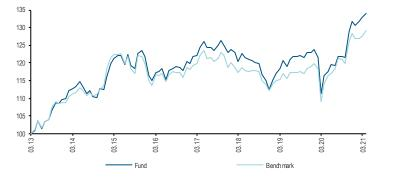
Classification

Asset type	Single Manager - Traditional
Region	Europe
Style	Convertible Bonds

Fund Facts

NAV	134.06
Share Class Currency	EUR
Share Class Currency Hedged	No
Share Class Inception Date	09.04.2013
Registration	CH / DE / ES / FR / UK / IE / IT / LU / NL
Quotation	Daily
Domicile	Luxembourg
ISIN / Bloomberg	LU0689233525 / MCBEIEU LX
Valoren / WKN	13995349 / A14SLF
Lipper ID	68133681
Target Clients	Institutionals
Subscription / Redemption	Daily / Daily
Subscription: Notice / Settlement	0 Business Day / 2 Business Days
Redemption: Notice / Settlement	0 Business Day / 4 Business Days
Mgmt. / Perf. Fees	0.70% / 20.0% High Water Mark
Minimum Investment	1'000'000 EUR
Fund Size (in share class ccy)	94.42 million EUR
Fund Legal Type	SICAV
Legal Status	Open-ended
Dividends Distribution Policy	Capitalised
Benchmark	Exane Europe/Refinitiv Eur. Focus CB EUR
TER 31.12.2020	0.89%

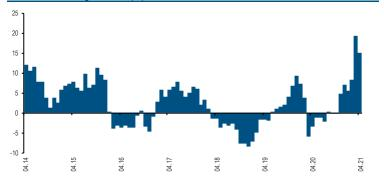
Comparative Performance (since inception)



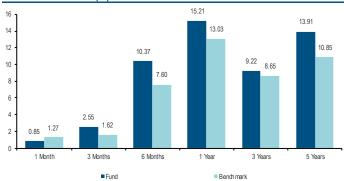
Statistics

Statistics	Fullu	Delicilliark
Last Month Return (%)	0.85	1.27
Last 3 Months Return (%)	2.55	1.62
YTD Return (%)	1.74	0.46
Return since inception (%)	34.06	29.07
Annualized Return (since inception) (%)	3.70	3.22
Annualized Volatility (since inception) (%)*	5.69	5.39
Tracking Error (since inception) (%)*	2.42	
Sharpe Ratio (since inception)*	0.69	
Information Ratio (since inception)*	0.20	
Alpha (since inception) (%)*	0.89	
Beta (since inception)*	0.95	
Correlation (since inception)*	0.91	
Active Share (%)	63.00	
Duration	2.85	
YTM (%)	-2.56	
Delta	0.51	
Current Yield (%)	0.79	
*Based on daily data		

12 Months Rolling Returns (%)



Cumulative Returns (%)



Risk Information

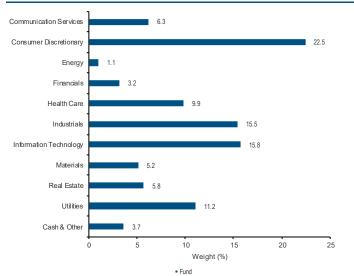
Investments in debt securities are subject to interest rate, credit and default risk. The fund may invest in emerging markets that may be more volatile and generate higher operational risks than equity markets of well established economies. The fund may invest in lower rated securities that are subject to higher credit risk and are more volatile than higher rated securities. The fund may invest in asset backed instruments that would lose their value if their underlying assets value was to diminish or if their issuer was to default and be unable to meet its contractual obligations. The fund may invest in securities that are less liquid because buyers/sellers are not always in sufficient numbers to trade these securities readily. Financial derivative instruments may be used as part of the investment process, which may increase the fund volatility and expose the fund to the risk of default of its counterparties. Currency forwards will be used to reduce the currency risk generated by investments in share-classes or instruments that are not denominated in the fund base currency. The effectiveness of that hedging process will be subject to counterparty and operational risk. Cash placed in time deposits or money market funds are exposed to their issuer default risk.

Mirabaud - Convertible Bonds Europe I cap. EUR

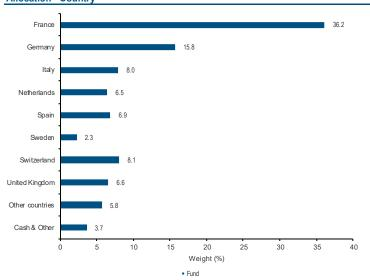


30 April 2021

Allocation - Sector



Allocation - Country



Top Holdings (total 43 holdings)

Name	Weight (%)
WORLDLINE SA/FRANCE 0% 2026-07	3.6
IBERDROLA INTL BV 0% 2022-11	3.4
ELM BV (SWISS RE) 3.25% 2024-06	3.2
STMICROELECTRONICS NV 0% 2025-08	3.2
KORIAN SA 0.875% 2027-03	3.1
ELECTRICITE DE FRANCE SA 0% 2024-09	3.1
SYMRISE AG 0.2375% 2024-06	3.0
ACCOR SA 0.7% 2027-12	3.0
SELENA SARL 0% 2025-06	3.0
JUST EAT TAKEAWAY 2.25% 2024-01	2.9

Fund Information

Fund Inception Date	17.10.2011
Management Company	Mirabaud Asset Management (Europe) SA
Custodian	Pictet & Cie (Europe) SA
Auditor	Ernst & Young Luxembourg
Transfer Agent	FundPartner Solutions (Europe) SA
Administrator	FundPartner Solutions (Europe) SA

Representative (Switzerland): Mirabaud Asset Management (Suisse) SA
29, Boulevard Georges-Favon, 1204 Geneva, Switzerland
Paying Agent (Switzerland): Mirabaud & Cie SA
29, Boulevard Georges-Favon, 1204 Geneva, Switzerland
For additional information, please contact marketing@mirabaud-am.com.

Information per Share Class

Name	NAV	CCY	ISIN
Mirabaud - Convertible Bonds Europe A cap. EUR	147.63	EUR	LU0689230778
Mirabaud - Convertible Bonds Europe A dist. EUR	105.46	EUR	LU0972916836
Mirabaud - Convertible Bonds Europe B cap. EUR	117.88	EUR	LU1014595786

Name	NAV	CCY	ISIN
Mirabaud - Convertible Bonds Europe I cap. EUR	134.06	EUR	LU0689233525
Mirabaud - Convertible Bonds Europe N cap. EUR	108.30	EUR	LU1708486169

Disclaimer

Mirabaud - Sustainable Convertibles Global I cap. USD



Asset Management



Benchmark





Objective & Strategy

The objective of the fund is to achieve sustainable long-term capital growth by investing in a high conviction portfolio of global convertible securities. The fund will primarily invest in convertible bonds for companies having their registered office or carrying out the majority of their business in US, Europe and Asia, including emerging markets. As part of a long-term approach and in alignment with Mirabaud's DNA, an environmental, social and governance (ESG) analysis is fully integrated to the selection process. Mirabaud – Sustainable Convertibles Global was previously known as Mirabaud - Convertible Bonds Global. The name change was effective as of 24/07/2020. The fund strategy remains the same.

Investment Manager

Nicolas Crémieux, Co-head of the Convertible Bonds team within Mirabaud Asset Management, is lead Portfolio Manager on the Mirabaud - Sustainable Convertibles Global as well as co-manages the Mirabaud - Convertible Bonds Europe fund. He has experience in the portfolio management industry since 2000. Prior to joining Mirabaud Asset Management in August 2013, Mr Crémieux was Head of Convertible Bond Management at Candriam between 2000 and 2013, where he managed two funds, as well as being Head of Technical Analysis. Mr Crémieux is a Certified European Financial Analyst Charterholder (EFFAS) and holds a Master's Degree in Finance and a Master's degree in Insurance and Risk Management from the University of Paris Dauphine.

Monthly & Yearly Performances (%)

	Jan	Feb	Mar	Apr	May	Jun	Jul	Aug	Sep	Oct	Nov	Dec	Year
Fund 2021	1.35	1.59	1.60	-0.16									4.45
Benchmark	0.32	3.06	-2.42	1.34									2.24
Fund 2020	-0.05	-2.81	-3.51	3.50	4.00	4.46	1.85	5.67	0.19	0.94	11.31	4.59	33.58
Benchmark	1.79	-1.37	-8.93	6.22	5.36	2.76	3.52	2.59	-0.65	0.40	6.46	3.59	22.84
Fund 2019	4.81	1.95	0.63	2.28	-1.70	3.17	1.64	-1.06	-0.27	0.77	1.77	1.74	16.70
Benchmark	3.88	2.43	0.22	1.56	-2.96	2.63	1.08	-1.43	0.19	1.16	1.58	2.23	13.10
Fund 2018	0.77	-0.69	-1.04	0.65	-0.85	-0.17	0.28	0.08	-0.41	-1.92	0.54	-3.66	-6.30
Benchmark	2.05	-0.92	-0.84	0.46	0.37	-0.25	-0.23	1.15	0.03	-2.93	0.58	-2.43	-3.01
Fund 2017	0.41	1.73	0.70	0.94	1.23	-0.58	0.84	-1.18	1.67	0.87	0.05	-0.63	6.17
Benchmark	0.92	1.23	0.58	1.04	1.05	-0.50	0.77	-0.26	0.87	1.32	-0.32	-0.85	6.00
Fund 2016	-5.07	-1.06	2.92	0.70	0.09	-1.94	2.69	0.99	0.74	-0.11	0.52	1.71	1.92
Benchmark	-4.08	-1.03	2.76	0.33	0.69	-1.59	2.45	0.74	0.30	-0.12	0.01	1.30	1.59

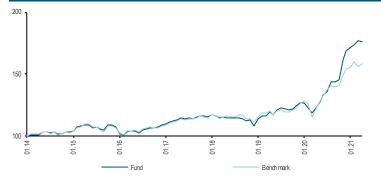
Classification

Asset type	Single Manager - Traditional
Region	Global
Style	Convertible Bonds

Fund Facts

NAV	176.70
Share Class Currency	USD
Share Class Currency Hedged	No
Share Class Inception Date	17.02.2014
Registration	CH / DE / ES / FR / UK / IE / IT / LU / NL
Quotation	Daily
Domicile	Luxembourg
ISIN / Bloomberg	LU0963989487 / MCBGIUS LX
Valoren / WKN	22128227 / A12EYR
Lipper ID	68234577
Target Clients	Institutionals
Subscription / Redemption	Daily / Daily
Subscription: Notice / Settlement	0 Business Day / 2 Business Days
Redemption: Notice / Settlement	0 Business Day / 4 Business Days
Mgmt. / Perf. Fees	0.80% / 20.0% High Water Mark
Minimum Investment	1'000'000 EUR
Fund Size (in share class ccy)	593.50 million USD
Fund Legal Type	SICAV
Legal Status	Open-ended
Dividends Distribution Policy	Capitalised
Benchmark	Refinitiv Global Focus CB hedged USD
TER 31.12.2020	0.95%

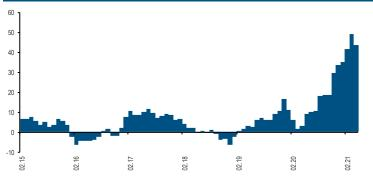
Comparative Performance (since inception)



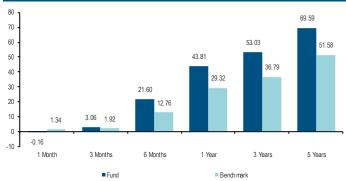
Statistics

Last Month Return (%)	-0.16	1.34
Last 3 Months Return (%)	3.06	1.92
YTD Return (%)	4.44	2.24
Return since inception (%)	76.47	58.02
Annualized Return (since inception) (%)	8.21	6.56
Annualized Volatility (since inception) (%)*	7.12	6.04
Tracking Error (since inception) (%)*	4.18	
Sharpe Ratio (since inception)*	1.00	
Information Ratio (since inception)*	0.39	
Alpha (since inception) (%)*	2.75	
Beta (since inception)*	0.94	
Correlation (since inception)*	0.81	
Active Share (%)	96.00	
Duration	2.65	
YTM (%)	0.02	
Delta	0.48	
Current Yield (%)	0.89	
*Based on daily data		

12 Months Rolling Returns (%)



Cumulative Returns (%)

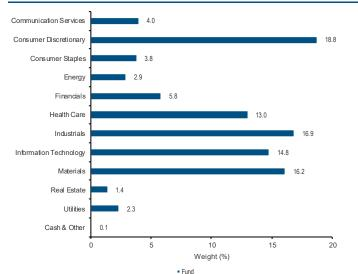


Risk Information

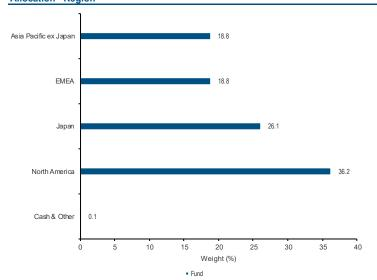
Investments in debt securities are subject to interest rate, credit and default risk. The fund may invest in emerging markets that may be more volatile and generate higher operational risks than equity markets of well established economies. The fund may invest in lower rated securities that are subject to higher credit risk and are more volatile than higher rated securities. The fund may invest in asset backed instruments that would lose their value if their underlying assets value was to diminish or if their issuer was to default and be unable to meet its contractual obligations. The fund may invest in securities that are less liquid because buyers/sellers are not always in sufficient numbers to trade these securities readily. Financial derivative instruments may be used as part of the investment process, which may increase the fund volatility and expose the fund to the risk of default of its counterparties. Currency forwards will be used to reduce the currency risk generated by investments in share-classes or instruments that are not denominated in the fund base currency. The effectiveness of that hedging process will be subject to counterparty and operational risk. Cash placed in time deposits or money market funds are exposed to their issuer default risk.

30 April 2021

Allocation - Sector



Allocation - Region



Top Holdings (total 50 holdings)

Name	Weight (%)
ENDEAVOUR MINING CORP 3% 2023-02	4.8
SSR MINING INC 2.5% 2039-04	4.6
KORIAN SA 0.875% 2027-03	3.0
DUFRY ONE BV 0.75% 2026-03	3.0
SBI HOLDINGS INC 0% 2025-07	3.0
ZHEJIANG EXPRESSWAY CO 0% 2026-01	3.0
BW OFFSHORE LTD 2.5% 2024-11	3.0
BOSIDENG INTERNATIONAL 1% 2024-12	3.0
CP FOODS CAPITAL LTD 0.5% 2025-06	3.0
IMAX CORP 0.5% 2026-04	3.0

Fund Information

Fund Inception Date	29.05.2013
Management Company	Mirabaud Asset Management (Europe) SA
Custodian	Pictet & Cie (Europe) SA
Auditor	Ernst & Young Luxembourg
Transfer Agent	FundPartner Solutions (Europe) SA
Administrator	FundPartner Solutions (Europe) SA

Representative (Switzerland): Mirabaud Asset Management (Suisse) SA
29, Boulevard Georges-Favon, 1204 Geneva, Switzerland
Paying Agent (Switzerland): Mirabaud & Cie SA
29, Boulevard Georges-Favon, 1204 Geneva, Switzerland
For additional information, please contact marketing@mirabaud-am.com.

Information per Share Class

Name	NAV	CCY	ISIN
Mirabaud - Sustainable Convertibles Global A1H cap. EUR	136.47	EUR	LU2008302882
Mirabaud - Sustainable Convertibles Global A cap. USD	183.26	USD	LU0928190510
Mirabaud - Sustainable Convertibles Global A dist. USD	165.18	USD	LU0972400278
Mirabaud - Sustainable Convertibles Global AH cap. CHF	138.60	CHF	LU1308949921
Mirabaud - Sustainable Convertibles Global AH cap. EUR	162.94	EUR	LU0935157064
Mirabaud - Sustainable Convertibles Global AH cap. GBP	155.30	GBP	LU0978987823
Mirabaud - Sustainable Convertibles Global DH cap. GBP	161.70	GBP	LU1060797062

.....

Name	NAV	CCY	ISIN
Mirabaud - Sustainable Convertibles Global I1H cap. EUR	137.63	EUR	LU2008303005
Mirabaud - Sustainable Convertibles Global I cap. USD	176.70	USD	LU0963989487
Mirabaud - Sustainable Convertibles Global IH cap. CHF	139.37	CHF	LU1325204458
Mirabaud - Sustainable Convertibles Global IH cap. EUR	158.02	EUR	LU0963989560
Mirabaud - Sustainable Convertibles Global N cap. USD	149.91	USD	LU1708487993
Mirabaud - Sustainable Convertibles Global NH cap. CHF	141.38	CHF	LU1708488454
Mirabaud - Sustainable Convertibles Global NH cap. FUR	138 70	FUR	1111708488298

Disclaimer

This document contains information concerning collective investment schemes (hereinafter "funds") that are only available for distribution in the countries where these funds have been registered. This document is for the exclusive use of the individual to whom it has been given and may not be either copied or transferred to third parties. In addition, this document is not intended for any person who is a citizen or resident of any jurisdiction where the publication, distribution or use of the information contained herein would be subject to any restrictions or limitations. The contents of this document are for information purposes only and shall not be construed as an offer or a recommendation to subscribe fund unlist or shares, or invest in any other financial instrument. The information contained in this document has been drawn be some sources deemed reliable. However, the accuracy or completeness of the information contained in this document in this document has been drawn be sourced or completeness of the information contained in this document in this docum

Mirabaud Multi Assets - Flexible I cap. EUR



Asset Management

30 April 2021



Objective & Strategy

The objective of the Sub-Fund is to implement a flexible strategy that aims to generate capital appreciation over a medium term period and to out-perform its Morningstar peer group, the Morningstar EUR Flexible Allocation - Global. In order to achieve this objective, the Sub-Fund will invest in a range of asset classes including, but not limited to, equities, fixed income, currencies and alternative/commodities. These investments will be made without any specific sector, currency or country restriction.

Investment Manager

Pierre Pinel is the head of investment strategy at Mirabaud Asset Management in Switzerland and CIO for all asset allocation products since August 2012. He previously worked at BNP Paribas Switzerland as head of institutional investment management for Switzerland, in charge of fund management and equity investment advisory for high-net-worth clients, as head of discretionary investment management at BNP Private Banking, and then as head of asset management at BNP Paribas Wealth Management & Investment Services. He holds a MSc from the HEC Lausanne and the Swiss CFPI financial analyst and wealth management diploma.

Monthly & Yearly Performances (%)

	Jan	Feb	Mar	Apr	May	Jun	Jul	Aug	Sep	Oct	Nov	Dec	Year
Fund 2021	-0.23	0.01	1.48	0.76	-			_	•				2.03
Benchmark	0.66	0.76	1.85	1.25									4.59
Fund 2020	-0.11	-3.96	-6.46	3.42	1.18	2.36	3.14	2.47	-1.15	-0.50	4.53	2.18	6.72
Benchmark	0.00	-3.65	-9.75	5.27	1.74	1.09	0.95	2.09	-1.00	-1.13	5.41	1.57	1.70
Fund 2019	2.47	1.06	1.29	1.19	-2.70	2.39	1.01	0.37	0.70	-0.03	1.12	0.84	10.04
Benchmark	3.75	1.59	0.84	1.78	-2.64	2.03	1.08	-0.74	0.90	0.24	1.48	1.00	11.75
Fund 2018	1.91	-1.93	-1.35	0.67	0.50	-0.96	1.10	-0.45	0.14	-3.43	0.53	-2.41	-5.68
Benchmark	1.09	-1.81	-1.95	1.47	0.68	-1.00	0.99	-0.32	-0.19	-4.07	-0.02	-3.80	-8.75
Fund 2017	-0.34	1.78	0.51	0.55	0.32	-0.94	0.95	0.31	1.12	2.26	-0.34	0.36	6.70
Benchmark	0.29	1.70	0.59	0.45	0.27	-0.93	-0.01	-0.39	1.34	1.47	-0.50	0.31	4.67
Fund 2016	-1.98	-0.50	0.79	0.15	0.67	0.23	2.44	-0.45	-0.43	-1.09	1.14	1.79	2.72
Benchmark	-3.70	-0.19	1.45	0.76	0.61	-1.02	2.23	0.18	-0.23	-0.13	0.27	1.96	2.10

Classification

Asset type	Single Manager - Traditional
Region	Global
Style	Active with a focus on risk management

Fund Facts

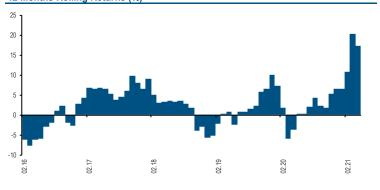
NAV	122.08
Share Class Currency	EUR
Share Class Currency Hedged	No
Share Class Inception Date	18.02.2015
Registration	CH / ES / FR / UK / IT / LU
Quotation	Daily
Domicile	Luxembourg
ISIN / Bloomberg	LU0562892165 / MIABEIC LX
Valoren / WKN	12032914 / A2N473
Lipper ID	68089742
Target Clients	Institutionals
Subscription / Redemption	Daily / Daily
Subscription: Notice / Settlement	1 Business Day / 4 Business Days
Redemption: Notice / Settlement	1 Business Day / 4 Business Days
Mgmt. Fee	0.60%
Minimum Investment	1'000'000 EUR
Fund Size (in share class ccy)	33.21 million EUR
Fund Legal Type	FCP
Legal Status	Open-ended
Dividends Distribution Policy	Capitalised
Benchmark	Mgstar Cat. Avg. Flex. Alloc. Gl. Index
TER 31.12.2020	1.16%

Comparative Performance (since inception)

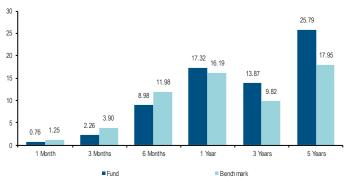


Statistics	Fund	Benchmark
Last Month Return (%)	0.76	1.25
Last 3 Months Return (%)	2.26	3.90
YTD Return (%)	2.03	4.59
Return since inception (%)	22.08	12.86
Annualized Return (since inception) (%)	3.27	1.97
Annualized Volatility (since inception) (%)*	6.55	7.62
Tracking Error (since inception) (%)*	2.82	
Sharpe Ratio (since inception)*	0.49	
Information Ratio (since inception)*	0.46	
Alpha (since inception) (%)*	1.45	
Beta (since inception)*	0.80	
Correlation (since inception)*	0.93	
*Based on monthly data		

12 Months Rolling Returns (%)



Cumulative Returns (%)



Risk Information

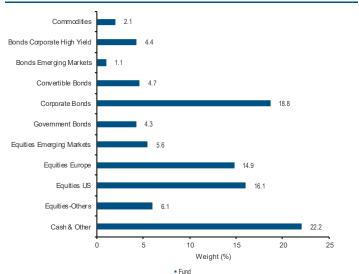
The fund will invest in instruments that are exposed to market, interest rate, credit, default, volatility and currency risks that won't be hedged. The fund may invest in emerging markets that may be more volatile and generate higher operational risks than equity markets of well established economies. The fund may invest in lower rated securities that are subject to higher credit risk and are more volatile than higher rated securities. The fund may invest in asset backed instruments that would loose their value if their value if their issuer was to default and be unable to meet its contractual obligations. The fund may invest in equities through structured instruments that would loose their value if their issuer was to default and be unable to meet its contractual obligations. Financial derivative instruments may be used as part of the investment process, which may increase the fund volatility and expose the fund to the risk of default of its counterparties. The fund may invest in securities that are less liquid because buyers/sellers are not always in sufficient numbers to trade these securities readily. The fund may invest in other funds and its liquidity will be affected by the liquidity of those underlying funds. If the underlying schemes suspends or defers its redemptions, this may cause delays when facing large redemptions. Cash placed in time deposits or money market funds are exposed to their issuer default risk.

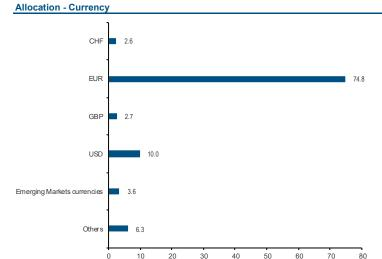
Mirabaud Multi Assets - Flexible I cap. EUR



30 April 2021

Allocation - Asset Class





Weight (%)

Fund

Fund Information

Fund Inception Date	27.01.2011
Management Company	Mirabaud Asset Management (Europe) SA
Custodian	Pictet & Cie (Europe) SA
Auditor	Ernst & Young Luxembourg
Transfer Agent	FundPartner Solutions (Europe) SA
Administrator	FundPartner Solutions (Europe) SA

Representative (Switzerland): Mirabaud Asset Management (Suisse) SA
29, Boulevard Georges-Favon, 1204 Geneva, Switzerland
Paying Agent (Switzerland): Mirabaud & Cie SA
29, Boulevard Georges-Favon, 1204 Geneva, Switzerland
For additional information, please contact marketing@mirabaud-am.com.

Information per Share Class

Name	NAV	CCY	ISIN	Name	NAV	CCY	ISIN
Mirabaud Multi Assets - Flexible A cap. EUR	135.01	EUR	LU0562891944	Mirabaud Multi Assets - Flexible N cap. EUR	113.03	EUR	LU1748008478
Mirabaud Multi Assets - Flexible I cap. EUR	122.08	EUR	LU0562892165				

Disclaimer

This document contains information concerning collective investment schemes (hereinafter "funds") that are only available for distribution in the countries where these funds have been registered. This document is for the exclusive use of the individual to whom it has been given and may not be either copied or transferred to third parties. In addition, this document is not intended for any person who is a citizen or resident of any jurisdiction where the publication, distribution or use of the information contained herein would be subject to any restrictions or limitations. The contents of this document are for information purposes only and shall not be construed as an offer or a recommendation to subscribe fund units or shares, or to invest in any other financial instrument. Before investing in any fund mentioned in this document, the investor should consult the latest versions of the legal documents pertaining to such funds and in particular the prospectus, which describes the risks related to the funds. Moreover every investor is recommended to seek legal and fiscal advice before taking any investment decision. The information contained in this document has been drawn from sources deemed reliable. However, the accuracy or completeness of the information contained in this document cannot be guaranteed, and some figures are only estimates. Past performance is not indicative or a guarantee of future returns. Performance figures do not take into account subscription in fees that might be levied. Fund values can rise as well as fall, and investment or original investment. The Prospectus, the Articles of Association as well as the Annual and Semi-Annual Reports of the Fund may be obtained free of charge with Mirabaud Asset Management (Switzerland) Ltd, 29, boulevard Georges-Favon, 1204 Geneva.

30 April 2021





Objective & Strategy

Haussmann seeks to deliver long-term capital growth through investments in talented and independent money managers. The investment philosophy is based on the selection of "individual talents", who apply an active investment management approach. The managers typically have an absolute return objective combining maximum flexibility with strict risk management and typically aim at high returns. Haussmann invests opportunistically to achieve superior long-term risk-adjusted capital appreciation with meaningful participation in up-markets while delivering protection in down-markets, without the constraints of formal benchmarks.

Classification

Asset type	Multi Manager - Alternative
Region	Global
Style	Multi - Strategy / Equity Substitute

Investment Manager

Founded in 1974 by the Worms Group and Notz & Stucki. Mirabaud, Banca del Ceresio and Bordier joined Haussmann in the early 80's. Haussmann is managed today by the Investment Committee of the General Partner, which is composed of representatives of Mirabaud Asset Management, Notz Stucki Group and Ceresio Investors. Haussmann's Investment Committee has shown the ability over few decades to adapt to an ever-changing investment environment while remaining true to its original, simple and successful philosophy.

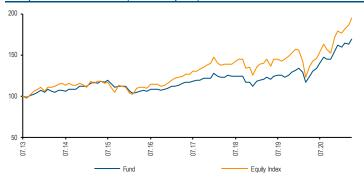
Monthly & Yearly Performances (%)

	Jan	Feb	Mar	Apr	May	Jun	Jul	Aug	Sep	Oct	Nov	Dec	Fund
2021	-1.76	3.22	-0.87	4.07									4.62
2020	1.36	-3.11	-9.65	6.15	4.68	3.14	4.83	5.19	-1.88	-0.15	6.84	4.98	23.22
2019	5.39	1.82	0.98	2.10	-2.53	3.23	1.24	-0.36	-1.79	2.09	2.42	2.19	17.84
2018	4.59	-2.20	-1.63	0.76	1.33	-0.71	0.35	-0.38	-0.30	-6.01	0.52	-4.44	-8.21
2017	1.85	0.62	0.96	1.75	1.21	-0.31	1.54	0.96	0.07	2.16	-0.49	0.13	10.92
2016	-5.00	-1.89	0.42	1.17	1.08	-1.28	2.42	0.22	0.32	-0.96	0.97	1.10	-1.65
2015	0.36	3.45	0.54	-0.69	2.16	-1.03	1.79	-3.61	-3.49	1.05	0.48	-0.85	-0.09
2014	-1.64	2.86	-1.71	-1.35	1.84	0.79	-1.00	1.45	0.28	-0.04	2.84	0.18	4.45
2013								-1.69	2.20	2.24	2.19	1.71	6.76

Fund Facts

NAV	1683.29
Share Class Currency	USD
Share Class Currency Hedged	No
Share Class Inception Date	31.07.2013
Registration	ES / FR / UK / IT / LU
Quotation	Monthly
Domicile	Luxembourg
ISIN / Bloomberg	LU1129549884 / HAUFNIU LX
Valoren / WKN	26210980 / -
Lipper ID	-
Target Clients	Institutionals
Subscription / Redemption	Monthly / Quarterly
Subscription: Notice / Settlement	25th day of the mth / 1 BD before Valuation Day
Redemption: Notice / Settlement	65 CD before Quaterly Dealing Date / 15 BD
Mgmt. Fee	1.20%
Minimum Investment	50'000'000 USD
Fund Size (in share class ccy)	1387.52 million USD
Fund Legal Type	SICAV
Legal Status	Open-ended
Dividends Distribution Policy	Distributed
Equity Index	MSCI World PI USD

Comparative Performance (since inception)



Statistics	Fund	Equity Index
Last Month Return (%)	4.07	4.52
Last 3 Months Return (%)	6.49	10.41
YTD Return (%)	4.62	9.25
Return since inception (%)	69.46	94.89
Annualized Return (since inception) (%)	6.83	8.99
Annualized Volatility (since inception) (%)*	8.87	13.69
Tracking Error (since inception) (%)*	7.28	
Sharpe Ratio (since inception)*	0.65	
Information Ratio (since inception)*	-0.30	
Alpha (since inception) (%)*	1.58	
Beta (since inception)*	0.57	
Correlation (since inception)*	0.88	
*Based on monthly data		

Top Holdings

Name	Weight (%)
The Childrens Investment Fund	8.9
Third Point Ultra Ltd	7.5
Egerton Long-Short Fund	5.7
Marshall Wace Eureka Fund	5.6
Caxton Macro	4.9

Fund Information

Fund Inception Date	30.11.1973
Custodian	UBS (Luxembourg) S.A.
Auditor	PricewaterhouseCoopers SA
Transfer Agent	CF Fund Services SA, Luxembourg
Administrator	CF Fund Services SA, Luxembourg
AIFM & Portfolio Management	MDO Management Company

Distributors: Mirabaud Asset Management (Europe) SA; Notz, Stucki Europe SA; Bordier Bank (TCI) Ltd; Belgrave Capital Management Ltd; Banca del Ceresio Investment Advisors: Mirabaud Asset Management (Switzerland) Ltd; Notz, Stucki & Cie SA; Belgrave Capital Management Limited

Information per Share Class

Name	NAV	CCY	ISIN	Name	NAV	CCY	ISIN
Haussmann - A dist. USD	3,926.28	USD	LU1129548050	Haussmann - J dist. EUR	1,277.07	EUR	LU1741503384
Haussmann - C dist. EUR	3,046.76	EUR	LU1129548993	Haussmann - K cap. USD	1,385.12	USD	LU1741502907
Haussmann - D dist. CHF	1,575.24	CHF	LU1129549454	Haussmann - K dist. USD	1,385.12	USD	LU1741503202
Haussmann - I dist. USD	1,683.29	USD	LU1129549884	Haussmann - L cap. CHF	1,261.10	CHF	LU1741503111
Haussmann - J cap. EUR	1,277.07	EUR	LU1741503038	Haussmann - L dist. CHF	1,261.10	CHF	LU1741503467
Disclaimer							

This document contains information concerning collective investment schemes (hereinafter "funds") which are only available for distribution in the countries where they have been registered. This document is for the exclusive use of the individual to whom it has been given and may not be either copied or transferred to third parties. In addition, this document is not intended for any person who is a citizen or resident of any jurisdiction where the publication, distribution or use of the information contained herein would be subject to any restrictions or limitations. The contents of this document are for information purposes only and shall not be construed as an offer or a recommendation to subscribe fund units or shares. Before investing in any fund mentioned in this document, the investor should consult the latest versions of the legal documents pertaining to such funds and in particular the prospectus, which describes the risks related to the funds. Moreover potential investors are recommended to seek professional legal and tax advice. The sources the information contained in this document are deemed reliable. However, the accuracy or completeness of the information contained in this document cannot be guaranteed, and some figures are only estimates. Past performance is not indicative or a guarantee of future returns. Performance figures do not take into account subscription and redemption fees and costs. Fund values can rise as well as fall, and investor may loose the amount the amount of their original investment.

The prospectus, the articles of association as well as the annual reports of the Fund may be obtained free of charge from the Swiss representative: Mirabaud Asset management (Suisse) SA, 29, boulevard Georges-Favon, 1204 Genève. Haussmann SCA SICAV-SIF is an alternative investment fund incorporated in Luxembourg.



Funds Performance Summary

30 April 2021

									•		:							
		Fund							Re	turn (net	ot tees al	Return (net of fees and expenses)	S)					
Fund	Benchmark	Size	Investor	Inception	MTD	_	*TD*		2020 *		2019 *		2018 *		2017 *		2016 *	
		(Mio)	adr.		Fund	Bmk	Fund	Bmk F	Fund B	Bmk Fı	Fund B	Bmk Fund	d Bmk	k Fund	nd Bmk	ık Fund	l Bmk	
Equity																		
Mirabaud Fund (CH) - Swiss Equities I cap. CHF	Swiss Performance Index TR	CHF 51	Institutionals	18 Aug 2005	%20.0	1.17%	5.40% 6	6.39% 3	3.70% 3.8	3.82% 29.	29.25% 30.	30.59% -11.63%	3% -8.57%		20.96% 19.92%	2% -1.11%	6 -1.41%	
Mirabaud Swiss Alpha Plus I dist. CHF	Swiss Performance Index TR	CHF 22	Institutionals	06 Dec 2013	-1.19%	1.17%	3.17% 6	9.39%	-0.62% 3.8	3.82% 28.	28.24% 30.	30.59% -13.11%	1% -8.57%		21.22% 19.92%	2% -0.10%	6 -1.41%	
Mirabaud - Equities Swiss Small and Mid I cap. CHF	SPI EXTRA**	CHF 1210	Institutionals	19 Aug 2005	0.73%	0.82%	10.63% 9	9.78% 11	10.10% 8.0	8.07% 29.	29.00% 30.	30.42% -17.64%	4% -17.23%		31.51% 29.73%	3% 11.12%	%05.8 %	
Mirabaud - UK Equity High Alpha I cap. GBP	FTSE All-Share TR**	GBP 34	Institutionals	29 Sep 2017	8.32%	4.29%	15.42% 9	9.70%	7.03% -9.	-9.82% 25.	25.44% 19.	19.17% -17.22%	2% -9.47%		6.32% 4.96%	- %		
Mirabaud - Discovery Europe I cap. EUR	MSCI Europe Small Cap TR Net EUR**	EUR 110	Institutionals	16 Nov 2015	7.46%	3.72%	19.71% 1:	13.73% 1.	14.03% 4.5	4.58% 25.	25.87% 31.	31.44% -20.08%	8% -15.86%	3% 20.63%	3% 19.03%	3% 0.87%	%98.0	
Mirabaud - Discovery Europe Ex-UK I cap. GBP	MSCI Europe ex UK Small TR Net GBP**	GBP 42	Institutionals	16 Nov 2015	8.83%	2.85%	16.05% 9	9.64% 1:	15.08% 18.	18.04% 22.	22.37% 21.	21.28% -19.39%	9% -14.85%		24.44% 25.12%	19.49%	% 22.15%	
Mirabaud - Equities Asia Ex Japan I cap. USD	MSCI AC Asia / MSCI AC Asia ex Japan TR Net USD**	USD 207	Institutionals	01 Apr 2004	1.31%	2.48%	3.20% 5	5.25% 2	25.09% 25.	25.02% 14.	14.87% 18.	18.17% -15.93%	3% -14.37%	7% 45.74%	4% 41.72%	2% 1.05%	5.44%	
Mirabaud - Equities Global Emerging Markets I cap. USD	MSCI Emerging Markets TR Net USD**	USD 91	Institutionals	03 Jul 2012	1.69%	2.49%	1.14% 4	4.83% 23	25.84% 18.	18.31% 18.	18.18% 18.	18.44% -19.45%	5% -14.58%		43.90% 37.28%	8% 7.12%	, 11.19%	
Mirabaud - Sustainable Global Focus I cap. USD	MSCI AC World TR Net USD**	108 OSU	Institutionals	13 Apr 2015	3.70%	4.37%	6.16%	9.14% 10	16.16% 16.	16.25% 28.	28.58% 26.	26.60% 3.39%	.9.42%		27.67% 23.97%	%90:9- %2	%98.2 %	
Mirabaud - Sustainable Global High Dividend I cap. USD	MSCI AC World TR Net USD**	USD 91	Institutionals	13 Oct 2014	2.37%	4.37%	7.52% 9	9.14% 7	7.18% 16.	16.25% 26.	26.63% 26.	26.60% -7.63%	.9.42%		19.29% 23.97%	7% 2.53%	%98.2	
Convertible Bonds																		l
Mirabaud - Convertible Bonds Europe I cap. EUR	Exane Europe/Refinitiv Europe Focus Conv Bonds EUR	EUR 94	Institutionals	09 Apr 2013	0.85%	1.27%	1.74% 0	0.46% 7	7.12% 8.	8.11% 9.3	9.37% 6.0	6.04% -8.57%	% -5.48%	% 2.02%	2% -0.03%	3% -0.95%	6 -1.12%	
Mirabaud - Sustainable Convertibles Global I cap. USD	Refinitiv Global Focus CB hedged USD	USD 593	Institutionals	17 Feb 2014	-0.16%	1.34%	4.45% 2	2.24% 3:	33.58% 22.	22.84% 16.	16.70% 13.	13.10% -6.30%	-3.01%		6.17% 6.00%	1.92%	1.59%	
Fixed Income																		I
Mirabaud - Global Strategic Bond Fund I cap. USD	LIBOR 3M USD**	029 GSN	Institutionals	10 Jul 2014	0.73%	0.02%	0.72% 0	0.07% 5	5.64% 0.6	.7 %99.0	7.10% 2.3	2.33% -2.31%	% 2.32%	% 5.42%	2% 1.26%	3% 6.11%	0.74%	
Mirabaud - Global Emerging Market Bond Fund I cap. USD	JEMB HC/LC 50-50 USD**	USD 238	Institutionals	30 Oct 2017	2.04%	1.83%	2.97%	.2.94% 3	3.46% 5.7	5.11% 12.	13.92% 13.	13.35% -4.70%	% 4.57%	%98.0 %	1.75%	- %9		
Mirabaud - Global High Yield Bonds I cap. USD	ICE BofAML Global High Yield Index USD Hedged**	USD 271	Institutionals	10 Apr 2013	1.04%	1.05%	2.07%	1.77% 6	6.24% 6.6	6.61% 10.	10.72% 14.	14.54% -4.04%	.1.89%		7.27% 7.99%	9.51%	, 16.22%	
Mirabaud - Global Short Duration I cap. USD	LIBOR 3M USD**	USD 141	Institutionals	04 Feb 2016	0.28%	0.02%	0.57% 0	0.07%	2.91% 0.6	0.66% 4.0	4.06% 2.3	2.33% 0.48%	% 2.32%	2.19%	9% 1.26%	3.65%	%89.0	
Mirabaud (CH) - LPP Preservation Z cap. CHF	Bmk_LPPPRE**	CHF 5	Institutionals	30 Nov 2014	-0.02%	-0.04%	0.57% -(-0.14% -(-0.24% -0.	-0.44% -0.	-0.43% -0.	-0.60% -0.54%	%95 '0- %t		-0.63% -0.59%	9% -0.41%	% -0.51%	
Mirabaud Lux SIF - Global Diversified Credit Fund I cap. USD LIBOR 3M USD**	D LIBOR 3M USD**	USD 16	Qualified	15 Mar 2019	1.16%	0.02%	2.23%	0.07% 4	4.22% 0.6	0.66% 5.8	5.84% 1.	1.78%			·	•		
Mirabaud - Emerging Market 2025 Fixed Mat I cap. EUR		EUR 149	Institutionals	25 Nov 2019	0.24%		1.01%	- 2	2.70%	-	1.24%		•			_	٠	
Mirabaud - Emerging Market 2024 Fixed Maturity I cap. USD		USD 129	Institutionals	30 Apr 2019	0.39%	i	1.59%	- 2	2.57%	-	%66.9		'			_	•	
Asset Allocation																		
Mirabaud Multi Assets - Cautious I cap. EUR	Morningstar Category Avg. Cautious Alloc. Global Index	EUR 61	Institutionals	18 Feb 2015	0.10%	0.54%	-0.46%	1.46% 6	6.21% 1.4	1.40% 6.3	6.39% 7.0	7.69% -3.88%	% -5.05%	% 2.50%	0% 2.02%	1.34%	, 1.87%	
Mirabaud Multi Assets - Flexible I cap. EUR	Morningstar Category Avg. Flexible Alloc. Global Index	EUR 33	Institutionals	18 Feb 2015	%92.0	1.25%	2.03% 4	4.59% 6	6.72% 1.7	1.70% 10.	10.04% 11.	11.75% -5.68%	% -8.75%	%02'9 %	0% 4.67%	7% 2.72%	2.10%	
Mirabaud (CH) - LPP 25+ I cap. CHF	Bmk_LPP25P**	CHF 60	Institutionals	30 Jun 2015	%89.0	0.51%	3.73% 2	2.03% 2	2.05% 2.6	2.63% 8.4	8.87% 10.	10.04% -4.47%	% -3.63%	% 6.24%	4% 5.64%	%// 0.77%	2.19%	
Mirabaud (CH) - LPP 40+1 cap. CHF	Bmk_LPP40P**	CHF 121	Institutionals	30 Jun 2015	%96:0	0.71%	4.32% 3	3.82% 2	2.00% 3.4	3.42% 12.	12.80% 13.	13.50% -5.74%	4.88%	% 8.63%	3% 8.46%	% 0.65%	2.92%	
Mirabaud - Sérénité A cap. EUR	Eonia capitalization index**	EUR 25	All Investors	17 Sep 2009	0.86%	-0.04%	2.10% -(-0.16% 0	.0- %88.0	-0.46% 5.1	5.07% -0.	-0.39% -5.23%	%96.0- %1	% 3.76%	6% -0.35%	5% 2.02%	, -0.32%	
Alternative Investments																		
Haussmann - A dist. USD	MSCI World PI USD**	USD 1388	Qualified	30 Nov 1973	4.01%	4.52%	4.38%	9.25% 2:	22.36% 14.	14.06% 17.	17.02% 25.	25.19% -8.84%	10.44%		10.15% 20.11%	1% -2.34%	6 5.32%	
Mirabaud Opportunities - Emerging Markets H cap. USD Please refer to inception date as some tracks might be partial "Used for comparative purposes only	MSCI Emerging Markets PI USD**	USD 33	Qualified	30 Nov 2011	2.16%	2.37%	0.05% 4	4.36% 19	19.95% 15.	15.84% 14.	14.08% 15.	15.43% -13.68%	-16.64%		20.12% 34.35%	5% 5.91%	8.58%	

not intended for any person who is a citization or resident of any jurisdiction where the publication, distribution or use of the information contained herein would be subject to any restrictions or limitations. The contents of the information or use of the information contained herein would be subject to any restrictions or limitations. The contents are recommended to seek professional legal and tax advice. The sources of the information or use of the legal documents pertaining to such funds and in particular the prospectus, which describes the risks related to the funds. Moreover potential investors are recommended to seek professional legal and tax advice. The sources of the information contained in this document are deemed reliable. However, the accuracy or completeness of the information contained in this document cannot be guaranteed, and some figures are only estimates. Past performance is not indicative or a guarantee of future returns. Performance figures are not or management fees but do not take into account subscription and This document contains information concerning collective investment schemes (hereinafter "funds") which are only available for distribution in the countries where they have been registered. This document is for the exclusive use of the individual to whom it has been given and may not be either copied or transferred to third parties. In addition, this document is redemption fees and costs. Fund values can rise as well as fall, and investors may lose the amount of their original investment.

In Luxembourg, only the Luxembourg umbrella funds Mirabaud, Mirabaud, Mirabaud Multi Assets, Mirat IS (CAY, Haussmann and Mirabaud Opportunities are authorized for distribution by the CSSF and the full prospectus, the Key Investor Information Document (KIID), the articles of association as well as the annual and semi-annual reports of the funds may be obtained free of charge from the management company in Luxembourg, Mirabaud Asset Management (Europe) SA, Avenue de la Liberté 25, L-1931 Luxembourg,

In Switzerland, only the Swiss funds Mirabaud (CH), Mirabaud (CH), and Mirabaud Opportunities may be distributed to qualified investors only. The Luxembourg umbrella funds Mirabaud Mirabaud Mirabaud Swiss Apha Plus, as well as the annual and semi-annual Reports of the funds may be obtained free of charge from the representative in Switzerland. Mirabaud & Cie, 29, boulevard Georges-Favon, 1204 Genève. Paying agent in Switzerland: Mirabaud & Cie SA, 29, boulevard Georges-Favon, 1204 Geneva In France, only the Luxembourg umbrellating Mirabad and the French fund Altitudes Convertibles are authorized for distribution by the AMF and the full prospectus, the Key Investor Information Document (KIID), the articles of association as well as the annual reports of the funds may be obtained free of charge from the centralizing agent in France: CM-CIC Market Solutions, 6 avenue de Provence, 75009 Paris. In the United Kingdom, only the Luxenboorg unbreated free of charge from the articles of association as well as the annual and warke is Act 2000 (FSMA) and is authorized for distribution by the Financial Conduct Authority (FCA) and the full prospectus, the Key Investor Information Document (KIID), the articles of association as well as the annual and semi-annual reports of the Financial Semi-annual reports

In Spain, only the Luxenbourg unbrela faunds Mirabaud Multi Assets are authorized for distribution by the CMMV and the full prospectus, the Key Investor Information Document (KIID), the articles of association as well as the annual and semi-annual annual annu Spain: Mirabaud Asset Management (España) SGIIC SAU, Calle Fortuny 6 – 2a Planta, 28010 Madrid In Italy, only the Luxemboung umbriella fund Mirabaud is authorized for distribution by the CONSOB and the full prospectus, the few Investor Information Document (I(II)), the articles of association as well as the annual and semi-annual reports of the funds may be obtained free of charge from the paying agent in Italy; BNP Paritaes Services Italy, Via Ansperto 5, 20123 Milan

CONTACTS

SWITZERLAND

MIRABAUD & Cie SA

29, boulevard Georges-Favon CH-1204 Geneva T+41 58 816 22 22 F+41 58 816 28 16

MIRABAUD Asset

Management (Suisse) SA

29, boulevard Georges-Favon CH-1204 Geneva T +41 58 200 60 00 F +41 58 200 60 01

MIRABAUD Securities LLP*

Rep. Office Switzerland 29, boulevard Georges-Favon CH-1204 Geneva T+41 58 816 86 60 F+41 58 816 96 60

LPP Gestion SA

35, rue des Bains CH-1205 Geneva T +41 58 816 86 00 F +41 58 816 96 00

MIRABAUD & Cie SA (Succursale)

Claridenstrasse 26 CH-8002 Zurich T +41 58 816 88 00 F +41 58 816 98 00

MIRABAUD Asset

Management (Suisse) SA (Succursale)

Claridenstrasse 26 CH-8002 Zurich T +41 58 816 89 00 F +41 58 816 98 28

MIRABAUD Securities LLP

Rep. Office Switzerland Claridenstrasse 26 CH-8002 Zurich T +41 58 816 89 00 F +41 58 816 98 28

MIRABAUD & Cie SA (Succursale)

Hardstrasse 52 CH-4052 Basel T +41 58 816 85 00 F +41 58 816 95 00

EUROPE

MIRABAUD & Cie (Europe) SA

10 Bressenden Place UK-London SW1E 5DH T +44 20 3167 7400 F +44 20 3167 7401

MIRABAUD Asset

Management Limited**

10 Bressenden Place UK-London SW1E 5DH T +44 20 3167 7000 F +44 20 3167 7001 / 7002

MIRABAUD Securities LLP*

10 Bressenden Place UK-london SW1E 5DH T +44 20 3167 7150 F +44 20 3167 7155

MIRABAUD & Cie (Europe) SA

Avenue de la Liberté 25 LU-1931 Luxembourg Adresse postale: BP 1223 LU-1012 Luxembourg T +352 27 12 83 00 F +352 28 37 14 86

MIRABAUD Asset Management (Europe) SA

Avenue de la Liberté 25 LU-1931 Luxembourg T +352 27 85 17 00 F +352 28 37 14 09

MIRABAUD & Cie (Europe) SA

13, avenue Hoche F-75008 Paris T +33 1 44 21 61 00 F +33 1 42 89 62 38

MIRABAUD Asset Management (France) SAS

13, avenue Hoche F-75008 Paris T +33 1 44 21 61 00 F +33 1 42 89 66 20

MIRABAUD & Cie (Europe) S.A.

Calle Fortuny, 6 2^{da} Planta ESP-28010 Madrid T +34 91 793 78 00 F +34 91 789 78 30

MIRABAUD Asset Management (España) S.G.I.I.C., S.A.U.

Calle Fortuny, 6 2^{do} Planta ESP-28010 Madrid T +34 91 793 78 10 F +34 91 789 78 60

MIRABAUD Securities LLP Sucursal Spain

Calle Zurbano 76 3^{da} Planta ESP-28010 Madrid T +34 96 046 59 00 F +34 91 531 70 93

MIRABAUD & Cie (Europe) S.A.

Avda. Diagonal, 401, 1° Bis ESP-08008 Barcelona T +34 93 416 53 00 F +34 93 200 49 66

MIRABAUD Asset Management (España) S.G.I.I.C., S.A.U.

Avda. Diagonal, 401, 1° Bis ESP-08008 Barcelona T +34 93 556 98 00 F +34 93 200 49 66

MIRABAUD & Cie (Europe) S.A.

Calle Pascual y Genis 19 2° Puerta 3° ESP-46002 Valencia T +34 96 046 59 00 F +34 96 351 76 93

MIRABAUD & Cie (Europe) S.A.

Avenida de la Constitución 23, planta 2° ESP-41004 Sévilla T +34 95 459 52 00 F +34 91 793 78 30

MIRABAUD Asset Management Limited, Milan Representative Office

Via Mengoni 4 I-20121 Milano T +39 02 30 31 51 47 F +39 02 30 31 51 48

WORLDWIDE

MIRABAUD Canada Inc.***

1, Place Ville Marie Suite 2810 Montreal (Quebec) H3B 4R4 T+1 514 393 16 90 F+1 514 875 89 42

MIRABAUD (Middle East) Limited****

24th Floor, North Tower, Emirates Financial Towers Dubai International Financial Centre PO BOX 506666 UAE-Dubai T +971 4 426 67 77 F +971 4 426 67 66

- Authorised and regulated by the Financial Conduct Authority and member of the London Stock Exchange
- ** Authorised and regulated by the Financial Conduct Authority
- *** Member of the Investment Industry Regulatory Organization of Canada and the Canadian Investor Protection Fund
- **** Regulated by the Dubai Financial Services Authority